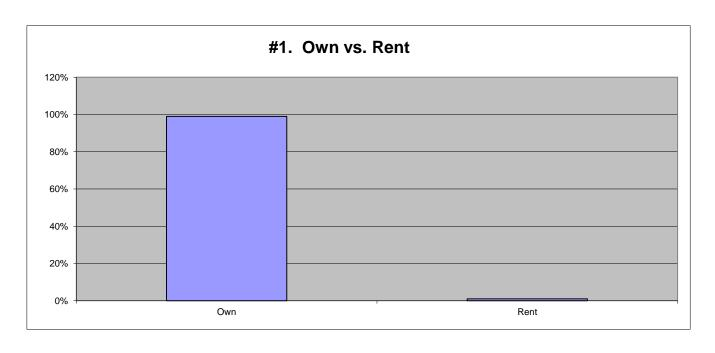


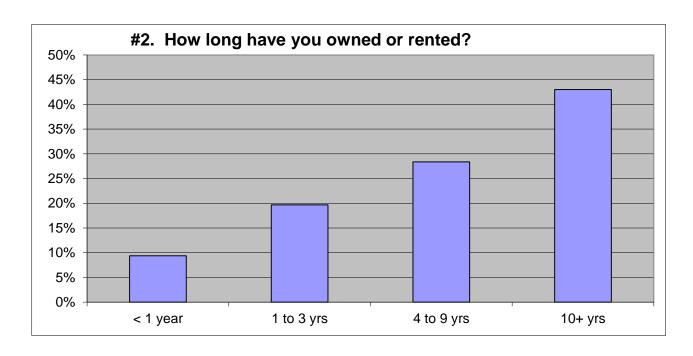
Hilton Head Plantation 2021 Resident Opinion Questionnaire

Survey Results

Hilton Head Plantation POA 7 Surrey Lane, Hilton Head Island, SC 29926 843-681-8800 www.hiltonheadplantation.com

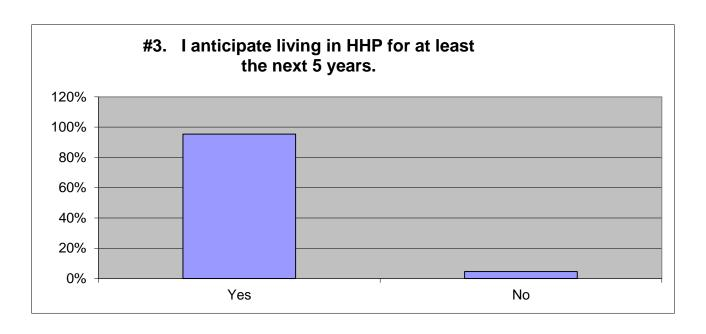


Own Rent	99% <u>1%</u> 100%	1789 <u>23</u> 1812	2018	99% Own <u>1%</u> Rent 100%	1717 <u>24</u> 1741
17 skipped			2015	98% Own <u>1%</u> Rent 99%	1136 <u>19</u> 1155
			2012	98% Own <u>2%</u> Rent 100%	1034 <u>20</u> 1054

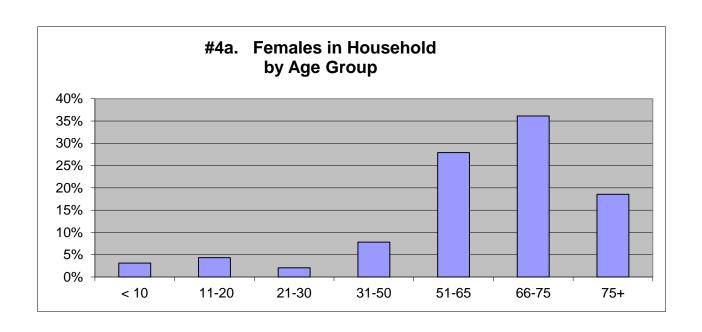


2021			2018		2015		2012	
< 1 year	9%	172	9%	162	6%	74	7%	75
1 to 3 yrs	20%	355	17%	289	17%	192	15%	154
4 to 9 yrs	28%	513	28%	490	24%	270	24%	254
10+ yrs	<u>43%</u>	<u>764</u>	<u>46%</u>	<u>786</u>	<u>53%</u>	<u>613</u>	<u>54%</u>	<u>567</u>
	100%	1804	100%	1727	100%	1149	100%	1050

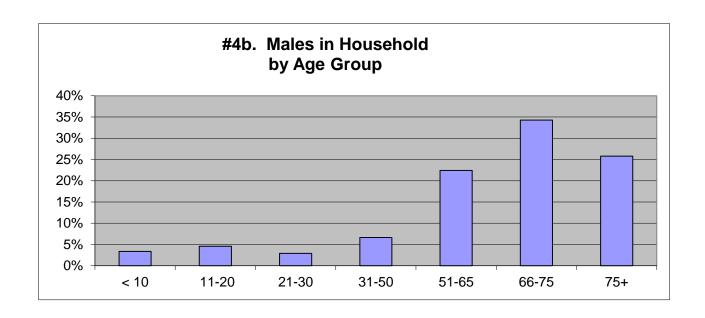
19 Skipped



2021 Yes No	95% <u>5%</u> 100%	1722 <u>71</u> 1793 30 skipped	2018	Yes No	95% <u>5%</u> 100%	1597 <u>92</u> 1689
			2015	Yes No	95% <u>5%</u> 100%	1056 <u>51</u> 1107
			2012	Yes No	95% <u>5%</u> 100%	991 <u>47</u> 1038

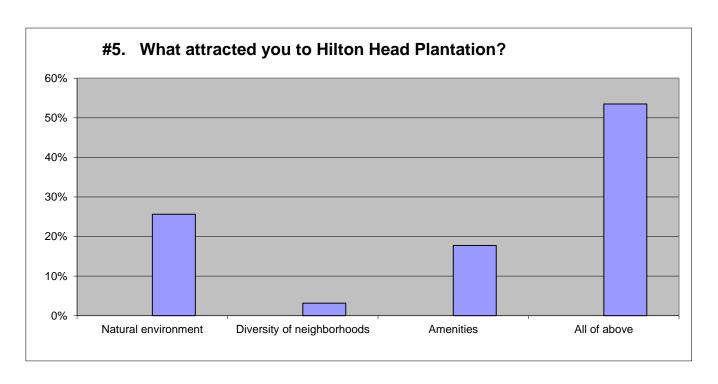


2021			2018		2015		2012	
< 10	3%	62	4%	69	2%	30	11%	80
11-20	4%	86	4%	68	3%	31	4%	33
21-30	2%	41	2%	37	2%	19	2%	16
31-50	8%	155	8%	150	7%	83	7%	78
51-65	28%	552	29%	545	30%	368	32%	370
66-75	36%	715	36%	683	34%	412	27%	288
75+	19%	<u>367</u>	18%	<u>349</u>	<u>22%</u>	<u>264</u>	19%	<u>195</u>
	100%	1978	100%	1901	100%	1207	102%	1060



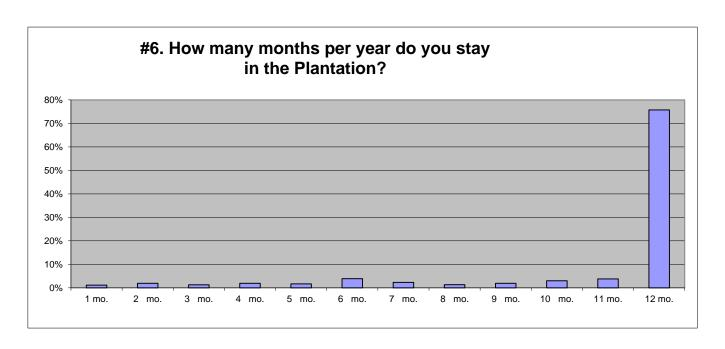
	2021	
< 10	3%	60
11-20	5%	82
21-30	3%	52
31-50	7%	119
51-65	22%	401
66-75	34%	613
75+	26%	<u>461</u>
	100%	1788

2018		2015		2012	
3%	57	2%	20	9%	91
4%	73	3%	29	3%	34
2%	41	1%	17	1%	15
6%	102	6%	60	6%	65
22%	374	23%	246	24%	254
38%	640	37%	397	32%	320
<u>23%</u>	<u>391</u>	<u>26%</u>	<u>299</u>	<u>25%</u>	<u>259</u>
98%	1678	98%	1068	100%	1038



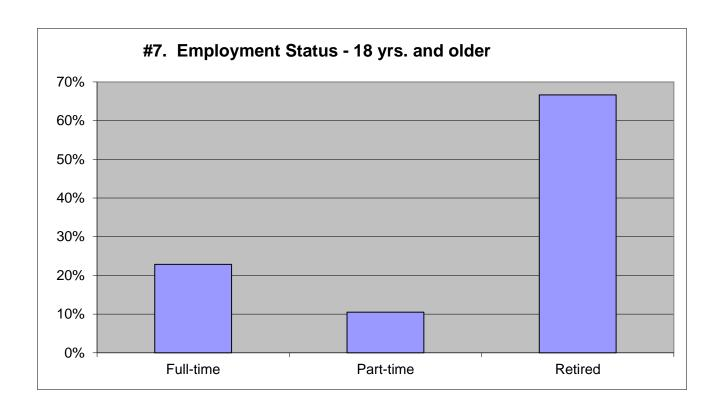
2021			2018		2015		2012	
Natural environment	26%	551	21%	410	19%	250	17%	201
Diversity of neighborhoods	3%	68	4%	78	3%	41	3%	36
Amenities	18%	381	14%	273	13%	165	12%	141
All of above	53%	<u>1149</u>	<u>62%</u>	<u>1220</u>	<u>65%</u>	<u>834</u>	<u>68%</u>	<u>775</u>
	100%	2149	100	1981	100	1290	100	1153

(Note: Multiple answers were allowed.)

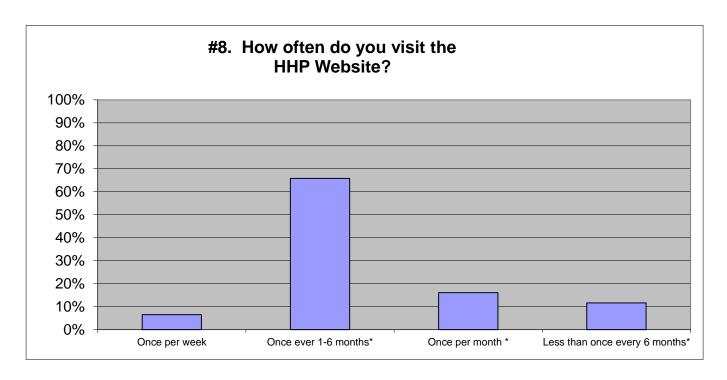


2021				2018		2015		2012	
1 mo.	1%	8		1%	19	1%	13	1%	15
2 mo.	2%	19		2%	32	1%	13	2%	24
3 mo.	1%	30		1%	21	1%	7	2%	16
4 mo.	2%	25		2%	32	2%	22	2%	19
5 mo.	2%	24		2%	28	1%	15	2%	19
6 mo.	4%	61		4%	64	3%	35	3%	35
7 mo.	2%	45		2%	38	3%	31	2%	25
8 mo.	1%	29		1%	22	2%	24	2%	20
9 mo.	2%	24		2%	32	1%	13	2%	19
10 mo.	3%	39		3%	50	2%	24	2%	22
11 mo.	4%	44		4%	63	4%	43	4%	40
12 mo.	<u>76%</u>	1362		<u>76%</u>	1252	<u>78%</u>	839	<u>76%</u>	<u>792</u>
	100%	1710		100%	1653	99%	1079	100%	1046
		112 cki	anad augs						

113 skipped ques.

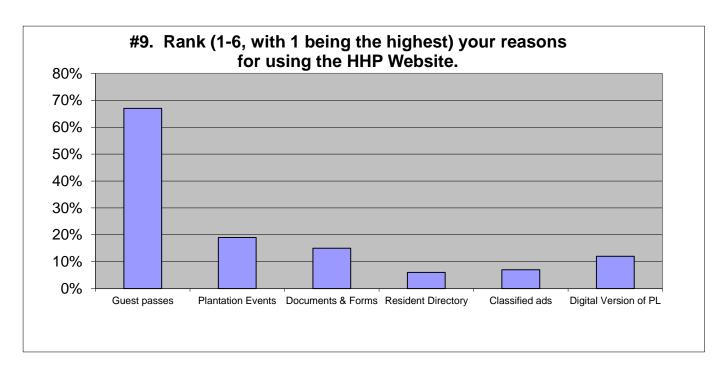


	2021		2018		2015		2012	
Full-time	23%	815	25%	516	24%	275	20%	390
Part-time	10%	374	14%	293	15%	175	11%	211
Retired	67%	<u>2375</u>	<u>61%</u>	1284	<u>61%</u>	<u>686</u>	<u>69%</u>	<u>1350</u>
	100%	3564	100%	2093	100%	1136	100%	1951



2021			2018		2015		2012	
Once per week	7%	207	7%	111	9%	101	9%	95
Once ever 1-6 months*	66%	411	66%	1122	5%	56	4%	40
Once per month *	16%	771	16%	274	60%	665	58%	591
Less than once every 6 months*	<u>12%</u>	389	<u>12%</u>	<u> 198</u>	<u>26%</u>	<u>290</u>	28%	285
	100%	1778	100%	1705	100%	1112	100%	1011

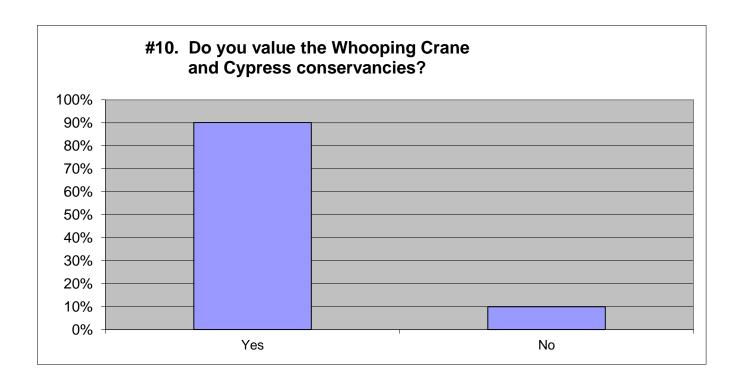
^{*} Question layout changed from 2018.



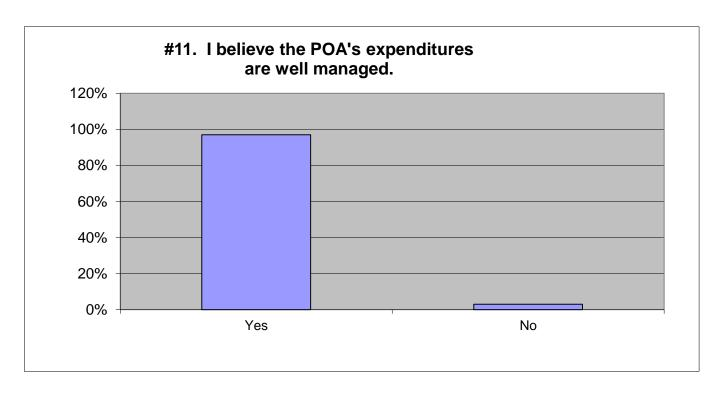
	2021		2018		2015		2012	
Guest passes	67%	872	29%	1164	60%	517	37%	474
Plantation Events	19%	209	4%	149	18%	149	25%	312
Documents & Forms	15%	154	20%	817	7%	57	14%	179
Resident Directory	6%	50	16%	659	4%	34	7%	91
Classified ads	7%	55	16%	655	5%	43	10%	121
Digital Version of PL	12%	<u>123</u>	<u>14%</u>	<u>560</u>	<u>6%</u>	<u>47</u>	<u>7%</u>	<u>94</u>
	126%	1463	100%	4004	100%	847	100%	1271

167 skipped
The 2021 results were based off the #1 choice

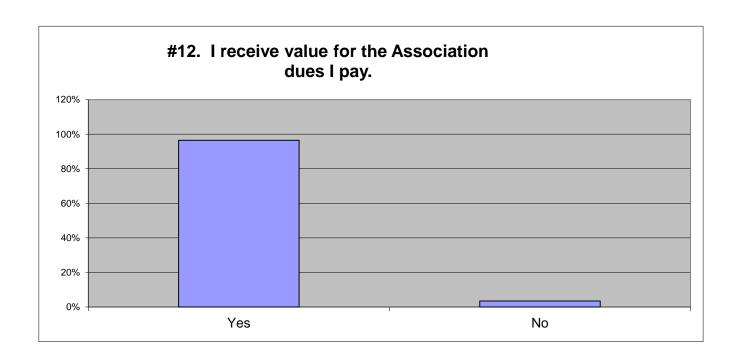
(Note: Survey Monkey used different data analysis methods than our previous surveys.) In the 2018 Survey "Other" was used in place of Digital version of Plantation Living



2021			2018		2015		2012	
Yes	90%	1596	89%	1501	91%	1024	95%	976
No	<u>10%</u>	<u>176</u>	<u>11%</u>	<u>184</u>	<u>9%</u>	<u>107</u>	<u>5%</u>	<u>53</u>
	100%	1772	100%	1685	100%	1131	100%	1029

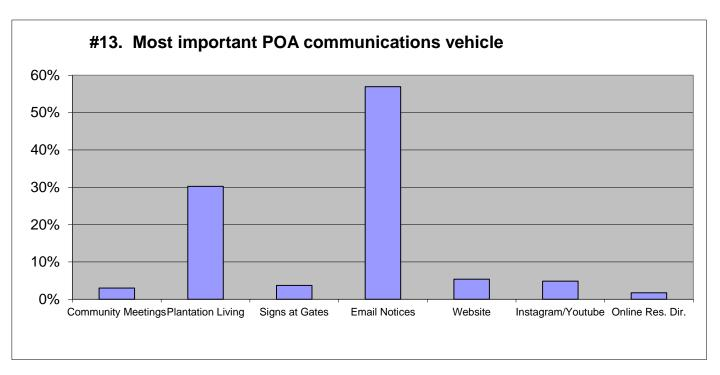


2021			2018		2015		2012	
Yes	97%	1656	97%	1586	98%	1082	98%	993
No	<u>3%</u>	<u>52</u>	<u>3%</u>	<u>45</u>	<u>2%</u>	<u>27</u>	<u>2%</u>	<u>21</u>
	100%	1708	100%	1631	100%	1109	100%	1014



2021		
Yes	96%	1672
No	<u>4%</u>	<u>55</u>
	100%	1727

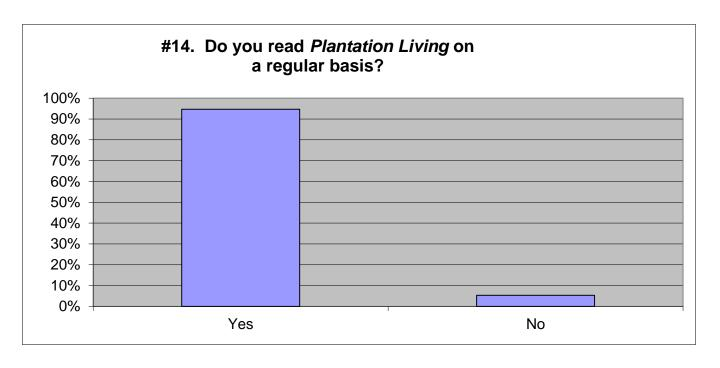
2018		2015		2012	
96%	1596	97%	1083	98%	992
<u>4%</u>	<u>58</u>	<u>3%</u>	<u>32</u>	<u>2%</u>	<u>22</u>
100%	1654	100%	1115	100%	1014



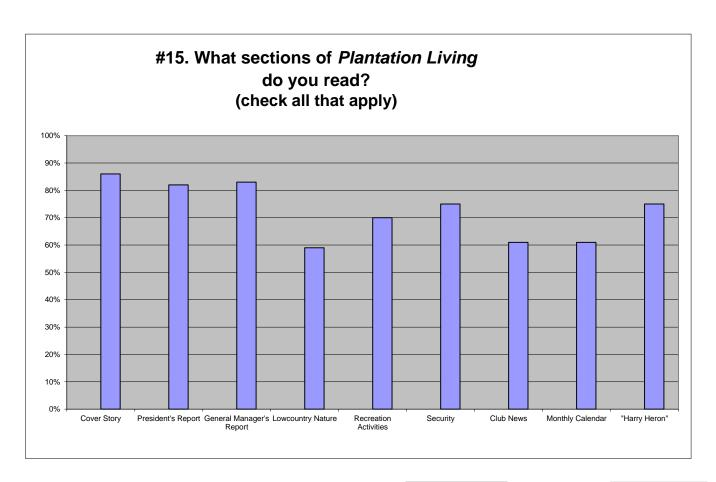
2021				2018	2015	2012
Community Meetings	3%	35				
Plantation Living	30%	474		38%	52%	37%
Signs at Gates	4%	58		4%	6%	18%
Email Notices	57%	892		46%	32%	22%
Website	5%	84		4%	3%	11%
Instagram/Youtube	5%	76	Мар	4%	3%	8%
Online Res. Dir.	2%	<u>27</u>		5%	4%	<u>4%</u>
	103%	1567		100%	100%	100%

(Note: Survey Monkey used different data analysis methods than our previous surveys.)

This question was changed from previous years. Map was removed - community meetings and Instagram/YouTube were added



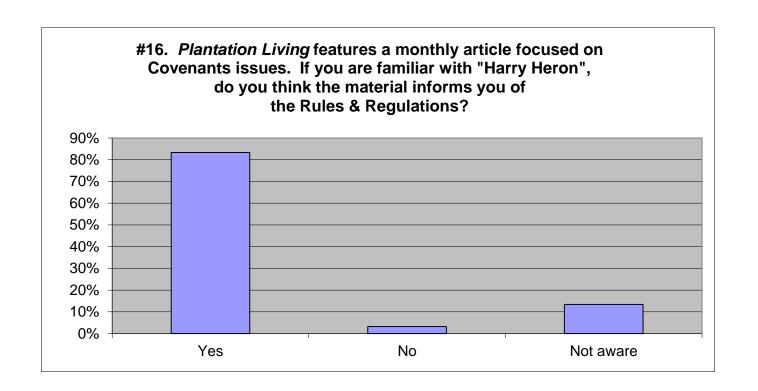
2021		2018		2015		2012	
Yes 95%	1633	95%	1547	97%	1057	97%	1008
No <u>5%</u>	<u>93</u>	<u>5%</u>	<u>87</u>	<u>3%</u>	<u>35</u>	<u>3%</u>	<u>27</u>
100%	1726	100%	1634	100%	1092	100%	1035



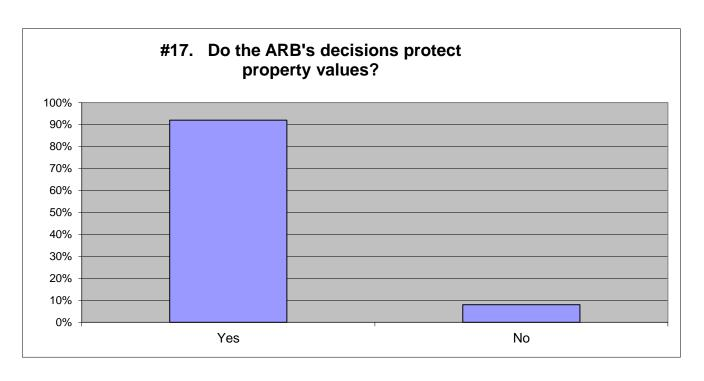
2021			2018		2015		2012	
Cover Story	86%	1487	89%	1458	92%	1022	15%	
President's Report	82%	1413	84%	1378	90%	1000	14%	
General Manager's Report	83%	1423	84%	1381	89%	986	14%	
Lowcountry Nature	59%	1023	58%	950	65%	726	12%	Nature
Recreation Activities	70%	1196	65%	1070	69%	764	11%	
Security	75%	1299	79%	1290	86%	955	14%	Security
Club News	61%	1050	59%	964	64%	715	11%	
Monthly Calendar	61%	1045	<u>59%</u>	968	<u>60%</u>	665	<u>9%</u>	
"Harry Heron"	75%	1278	75%	1229	80%	892	100%	

Multiple Answers Allowed

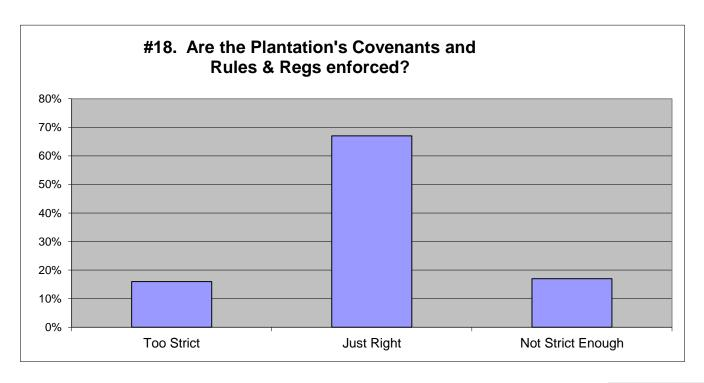
(Note: Survey Monkey used different data analysis methods than our previous surveys.)



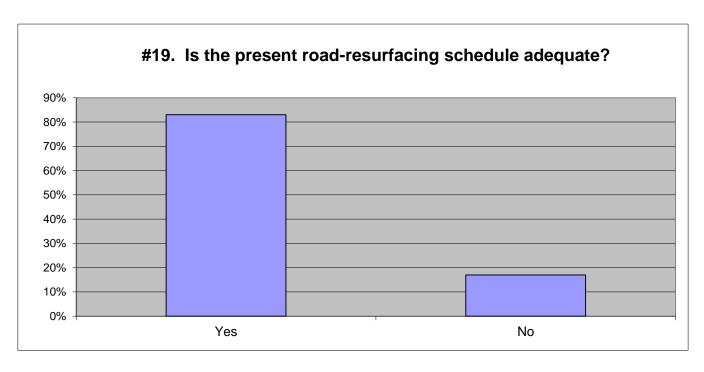
2021			2018		2015		2012	
Yes	83%	1470	83%	1386	83%	983	90%	930
No	3%	74	4%	54	4%	49	3%	34
Not aware	<u>13%</u>	<u> 196</u>	<u>8%</u>	<u>223</u>	<u>8%</u>	<u>95</u>	<u>7%</u>	<u>75</u>
	100%	1740	95%	1663	95%	1127	100%	1039



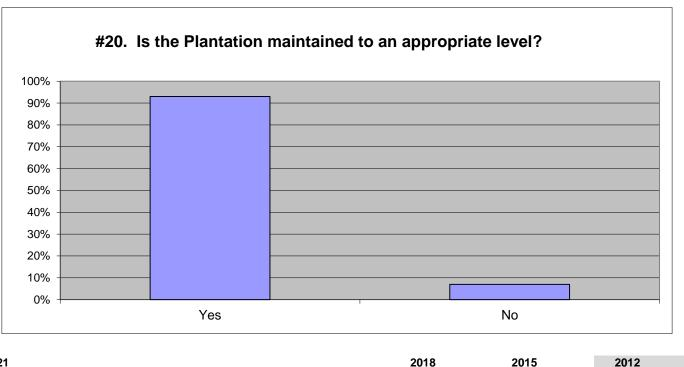
2021			2018		2015		2012	
Yes	92%	1536	94%	1489	94%	1021	93%	923
No	<u>8%</u>	<u>137</u>	<u>6%</u>	<u>97</u>	<u>6%</u>	<u>65</u>	<u>7%</u>	<u>73</u>
	100%	1673	100%	1586	100%	1086	100%	996



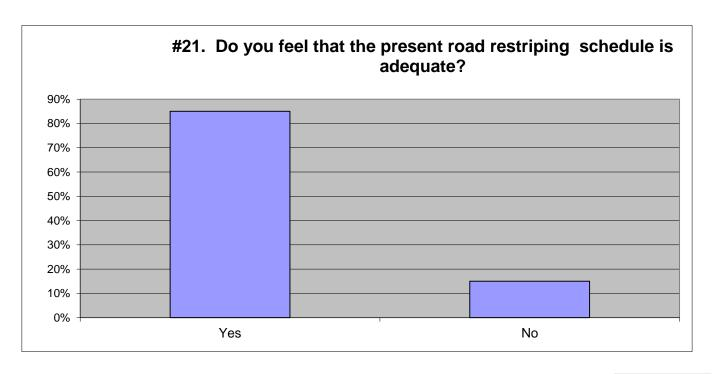
2021			2018		2015		2012	
Too Strict	16%	263	12%	186	8%	93	10%	104
Just Right	67%	1121	68%	1094	71%	776	70%	711
Not Strict Enough	<u>17%</u>	<u>294</u>	<u>20%</u>	<u>311</u>	<u>21%</u>	<u>227</u>	<u>20%</u>	202
	100%	1678	100%	1591	100%	1096	100%	1017



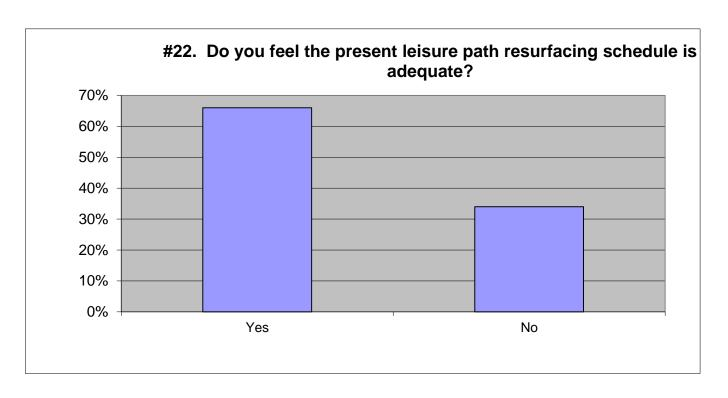
2021			2018		2015		2012	
Yes	83%	1400	86%	1384	87%	963	95%	973
No	<u>17%</u>	<u>289</u>	<u>14%</u>	<u>231</u>	<u>13%</u>	<u>144</u>	<u>5%</u>	<u>51</u>
	100%	1689	100%	1615	100%	1107	100%	1024



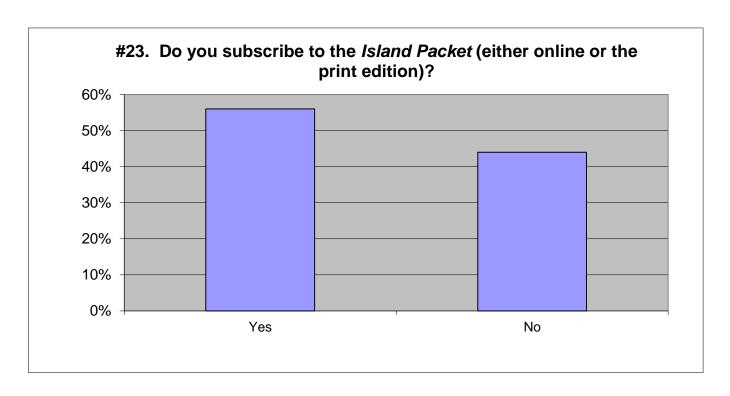
2021			2018		2015		2012	
Yes	93%	1595	92%	1509	95%	1061	96%	1000
No	<u>7%</u>	<u>121</u>	<u>8%</u>	<u>131</u>	<u>5%</u>	<u>59</u>	<u>4%</u>	<u>37</u>
	100%	1716	100%	1640	100%	1120	100%	1037



2021			2018	2	2015		2012	
Yes	85%	1426	88%	1420	90%	973	93%	938
No	<u>15%</u>	<u>257</u>	12%	191	10%	106	<u>7%</u>	<u>73</u>
	100%	1683	100%	1611	100%	1079	100%	1011



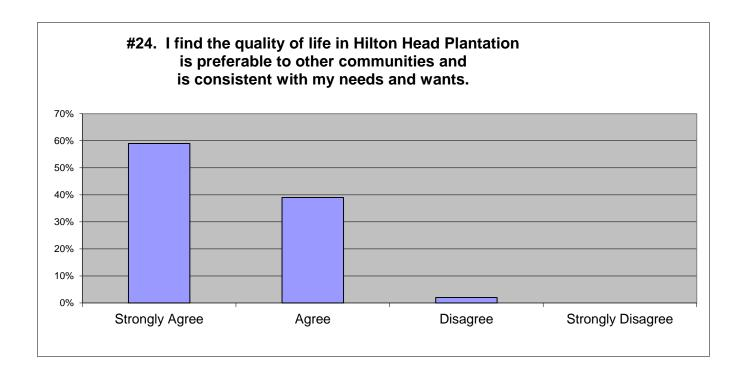
2021			2018	:	2015		2012	
Yes	66%	1110	78%	1226	85%	914	90%	896
No	<u>34%</u>	<u>560</u>	22%	336	15%	161	<u>10%</u>	<u>105</u>
	100%	1670	100%	1562	100%	1075	100%	1001



2021		
Yes	56%	948
No	<u>44%</u>	<u>756</u>
	100%	1704

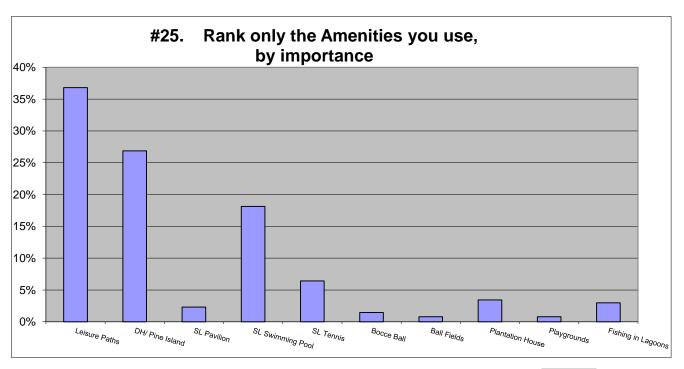
2018		2015	
63%	1035	74%	827
37%	603	26%	296
100%	1638	100%	1123

119 skipped New Question in 2015

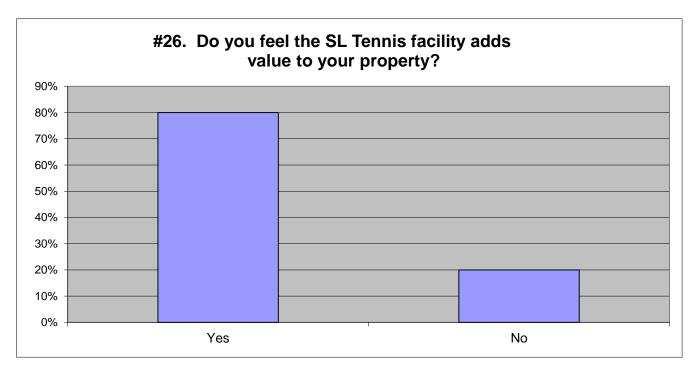


2021			
Strongly Agree	59%	992	
Agree	39%	654	
Disagree	2%	46	
Strongly Disagree	<u>0%</u>	<u>5</u>	
	100%	1697	

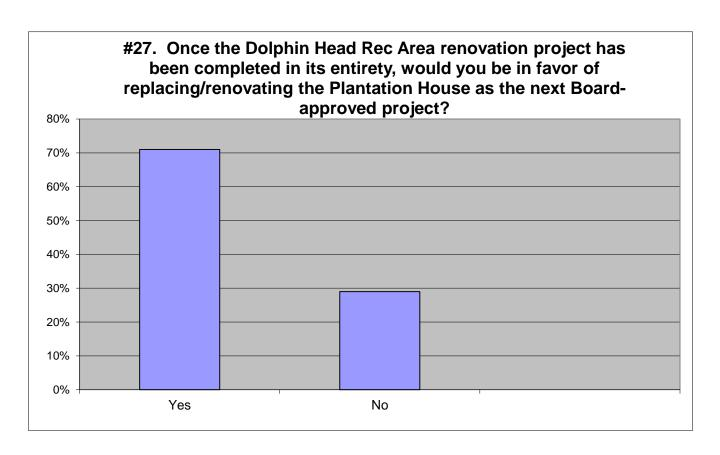
2018		2015		2012	
57%	926	62%	693	63%	651
41%	672	36%	396	36%	372
2%	27	1%	14	1%	13
<u>0%</u>	<u>6</u>	<u>1%</u>	<u>8</u>	<u>0%</u>	<u>3</u>
100%	1631	100%	1111	100%	1039



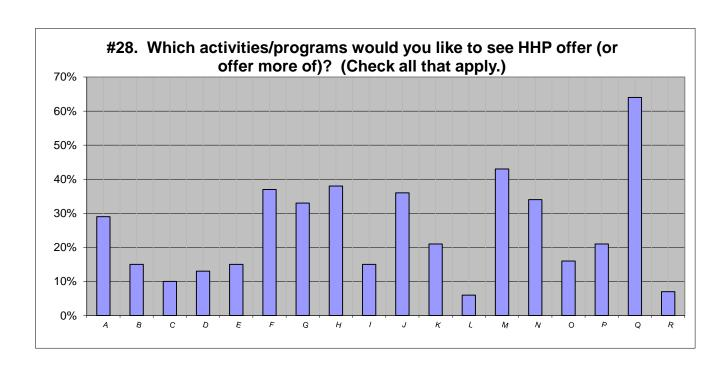
2021			2018	2015	2012	
Leisure Paths DH/ Pine Island SL Pavilion SL Swimming Pool SL Tennis Bocce Ball Ball Fields Plantation House Playgrounds Fishing in Lagoons	37% 27% 2% 18% 6% 1% 3% 1% 3%	556 406 35 274 97 22 12 52 12 45 1511	31% 23% 3% 25% 7% 2% 1% 6% 1% 3%	31% 29% 5% 12% 7% 2% 10% 10%	22% 22% 11% 10% 8% 6% 4% 6% 5% 6%	Leisure Paths DH/ Pine IsI PH/SL SL Pool Tennis Bocce Ball Fields Shuffleboard
	100 /0	1311	100 /6	100 /6	10070	



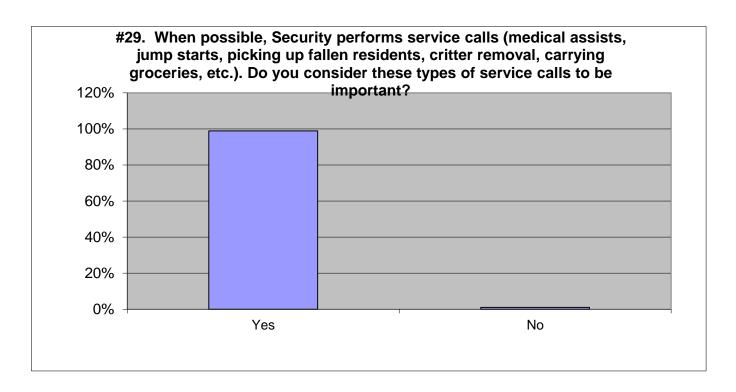
2021			2018		2015		2012	
Yes	80%	1318	82%	1294	83%	880	82%	829
No	<u>20%</u>	<u>322</u>	<u>18%</u>	<u>282</u>	<u>17%</u>	<u>186</u>	<u>18%</u>	<u>183</u>
	100%	1640	100%	1576	100%	1066	100%	1012



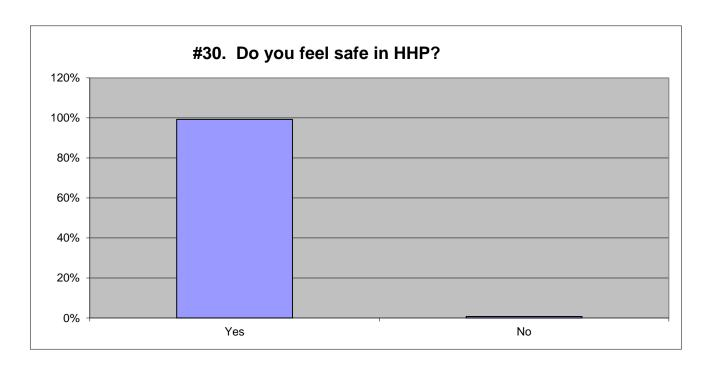
2021			2015					
Yes	71%	1142	Plantation	House		39%	413%	
No	29%	467	Dolphin He	ad Pavilion	l	51%	538%	
			Gate Hous	<u>es</u>		10%	<u>103%</u>	
	100%	1609				100%	1054%	
214 skipped			2018					
			PH	36%	545			
			DH	64%	967			



		Individuals	Legend:
A	29%	427	A - Movie nights
В	15%	214	B - Dinner dances
С	10%	144	C - Overnight trips
D	13%	184	D - Kid-friendly events
E	15%	221	E - Themed Bingo nights
F	37%	551	F - Community Yard Sales
G	33%	484	G - Cooking demonstrations
Н	38%	569	H - Health/Wellness programs
1	15%	230	I - Pool parties
J	36%	526	J - Fitness classes
K	21%	310	K - Off-Plantation trips
L	6%	90	L - Teen/Tween events
M	43%	629	M - Educational seminars
N	34%	497	N - Theater/Performing Arts
0	16%	240	O - Sporting events
Р	21%	310	P - Golf events
Q	64%	942	Q - Concerts
R	7%	109	R - Other

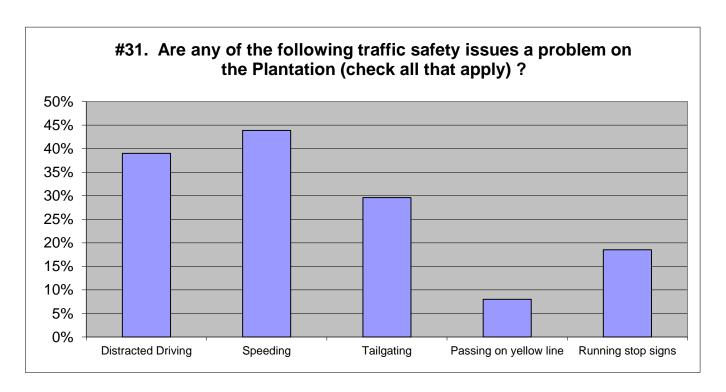


2021			2018	2	015		2012	
Yes	99%	1655	99%	1602	99%	1096	98%	1022
No	<u>1%</u>	<u>16</u>	1%	18	1%	14	<u>2%</u>	<u>17</u>
	100%	1671	100%	1620	100%	1110	100%	1039



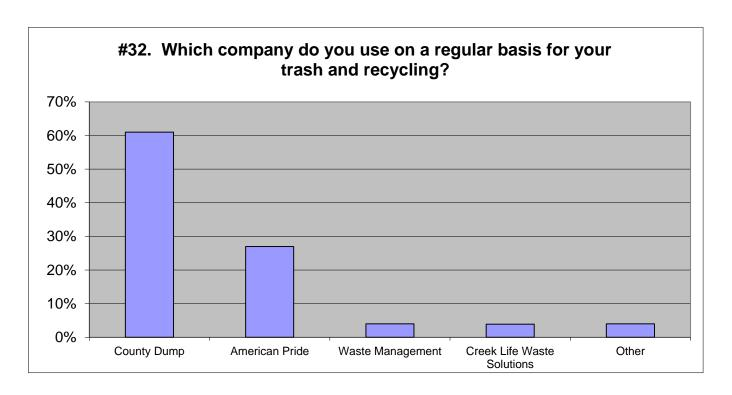
2021			2018		2015		2012	
Yes	99%	1665	99%	1594	99%	1074	98%	1028
No	<u>1%</u>	<u>10</u>	<u>1%</u>	<u>12</u>	<u>1%</u>	<u>10</u>	<u>2%</u>	<u>18</u>
	100%	1675	100%	1084	100%	1084	100%	1046

148 Skipped



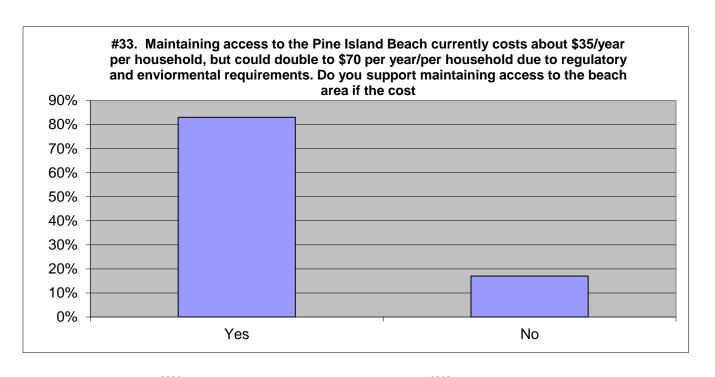
	2021							
Distracted Driving	39%	426 (new)	2018		2015		2012	
Speeding	44%	725	40%	653	36%	340	36%	340
Tailgating	30%	489	36%	590	41%	377	41%	377
Passing on yellow line	8%	132	6%	92	6%	60	6%	60
Running stop signs	19%	<u>306</u>	<u>18%</u>	<u>302</u>	<u>17%</u>	<u>156</u>	<u>17%</u>	<u>156</u>
	100%	1652	100%	1637	100%	933	100%	933

Multiple Answers Accepted 731 Skipped Distracted Driving was added in 2021

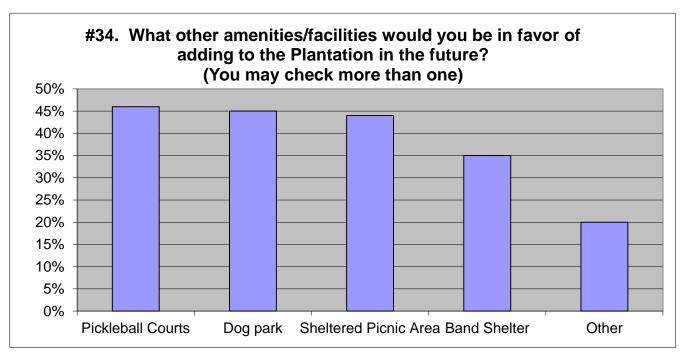


2021			2018		2015	
County Dump	61%	997	63%	994	54%	569
American Pride	27%	448	24%	337	19%	196
Waste Management	4%	62	5%	83	6%	58
Creek Life Waste Solutions	4%	71	4%	62	4%	43
Other	<u>4%</u>	<u>71</u>	5%	72	15%	154
	100%	1649	98%	1548	98%	1020

174 Skipped Creek Life Waste Solutions replaced May River Disposal in 2021 PPI Property Preservation 1% (taken out of 2018 survey) I2Recycle 4% (taken out of 2018 survey) Pro Disposal 15% (taken out of 2018 survey)



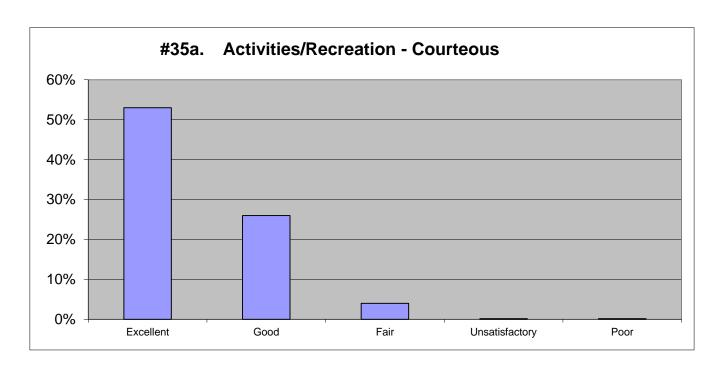
		2018		2021	
New question in 2018	1280	81%	1360	83%	Yes
	306	19%	<u>286</u>	<u>17%</u>	No
	1586	100%	1646	100%	



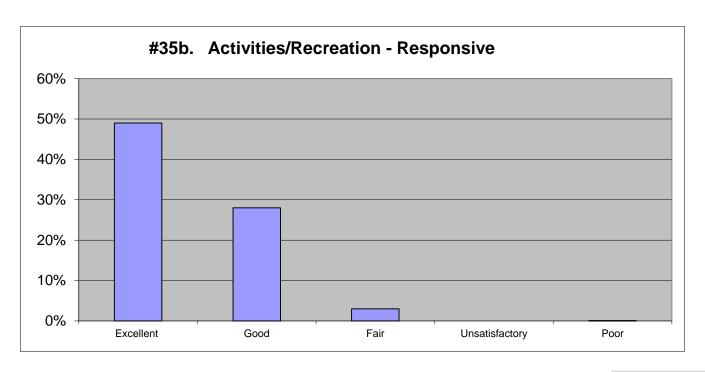
2021

Pickleball Courts	46%	655
Dog park	<u>45%</u>	<u>636</u>
Sheltered Picnic Area	44%	635
Band Shelter	35%	501
Other	20%	297

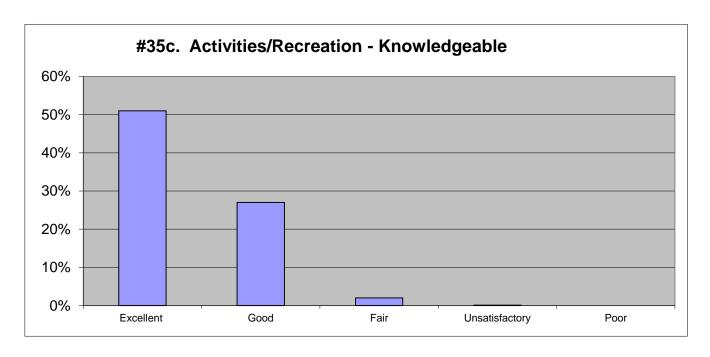
New Question for 2021



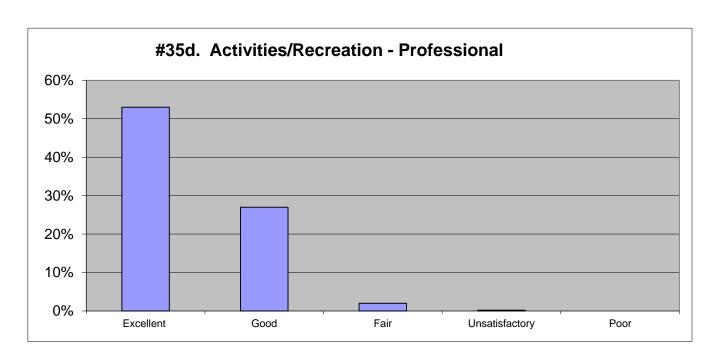
2021			2018		2015		2012	
Excellent	53%	767	64%	667	68%	500	74%	433
Good	26%	380	30%	316	29%	210	18%	107
Fair	4%	53	5%	50	3%	22	3%	20
Unsatisfactory	0%	2	0%	3	0%	1	1%	8
Poor	0%	<u>2</u>	<u>1%</u>	<u>6</u>	<u>0%</u>	<u>2</u>	<u>4%</u>	<u>21</u>
	100%	<u>1204</u>	100%	1042	100%	735	100%	589



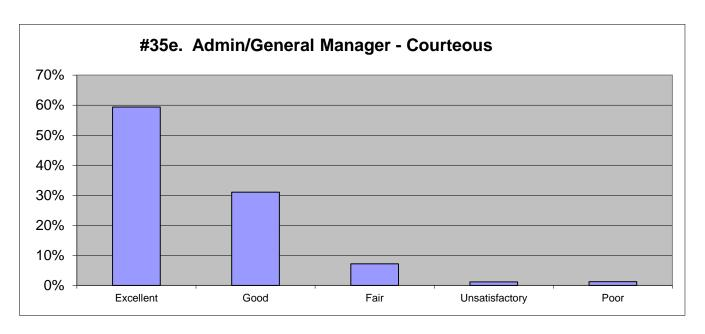
2021			2018		2015		2012	
Excellent	49%	673	60%	565	66%	436	69%	372
Good	28%	393	36%	336	30%	200	21%	115
Fair	3%	40	4%	36	4%	25	4%	24
Unsatisfactory	0%	1	1%	6	0%	0	2%	9
Poor	0%	<u>1</u>	<u>0%</u>	<u>2</u>	<u>0%</u>	<u>1</u>	<u>4%</u>	<u>22</u>
	100%	1108	101%	945	100%	662	100%	542



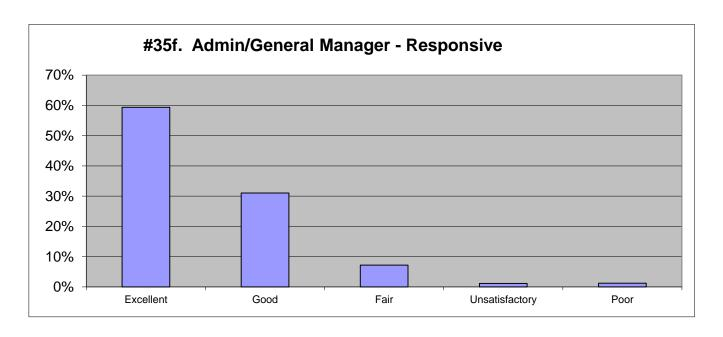
2021			2018		2015		2012	
Excellent	51%	690	63%	588	71%	464	70%	374
Good	27%	363	34%	316	26%	170	20%	109
Fair	2%	26	3%	27	3%	21	4%	19
Unsatisfactory	0%	1	0%	3	0%	0	2%	8
Poor	0%	<u>0</u>	<u>0%</u>	<u>3</u>	<u>0%</u>	<u>3</u>	<u>4%</u>	<u>20</u>
	100%	1080	100%	937	100%	658	100%	530



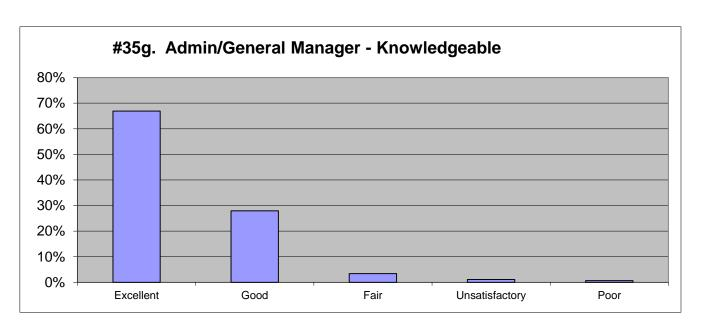
2021			2018		2015		2012	
Excellent	53%	711	64%	602	71%	485	70%	383
Good	27%	366	33%	309	24%	166	20%	107
Fair	2%	34	3%	28	4%	26	4%	21
Unsatisfactory	0%	2	0%	2	0%	0	2%	9
Poor	0%	<u>1</u>	<u>1%</u>	<u>5</u>	<u>1%</u>	<u>5</u>	<u>4%</u>	<u>22</u>
	100%	1114	101%	946	100%	682	100%	542



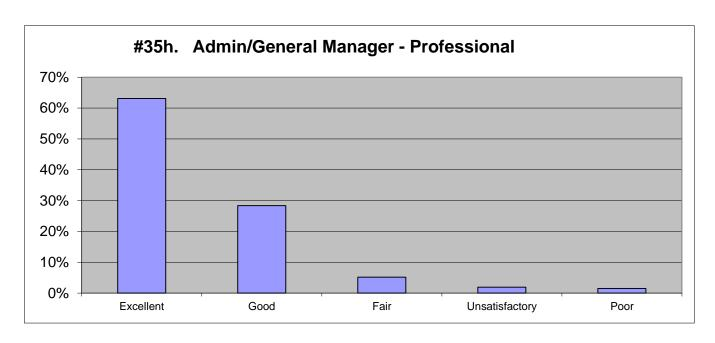
2021			2018		2015		2012	
Excellent	59%	767	66%	769	67%	518	69%	425
Good	31%	401	27%	320	25%	197	19%	115
Fair	7%	93	5%	64	6%	44	6%	38
Unsatisfactory	1%	15	0%	5	1%	8	2%	15
Poor	1%	<u>16</u>	<u>1%</u>	<u>14</u>	<u>1%</u>	<u>9</u>	<u>4%</u>	<u>25</u>
	100%	1292	99%	1172	100%	776	100%	618



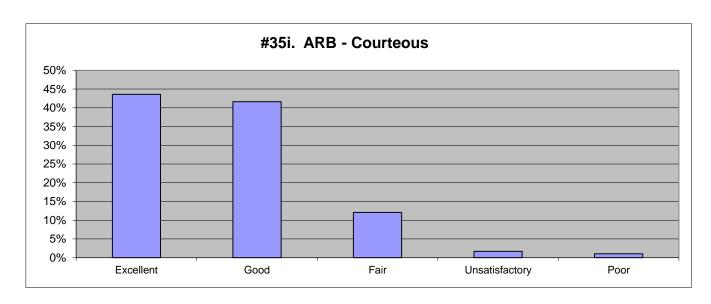
2021			2018		2015		2012	
Excellent	59%	767	62%	662	64%	446	68%	384
Good	31%	401	29%	309	27%	186	19%	111
Fair	7%	93	6%	63	7%	49	6%	37
Unsatisfactory	1%	15	1%	6	1%	6	3%	17
Poor	1%	<u>16</u>	<u>2%</u>	<u>20</u>	<u>1%</u>	<u>10</u>	<u>4%</u>	<u>24</u>
	100%	1292	100%	1060	100%	697	100%	573



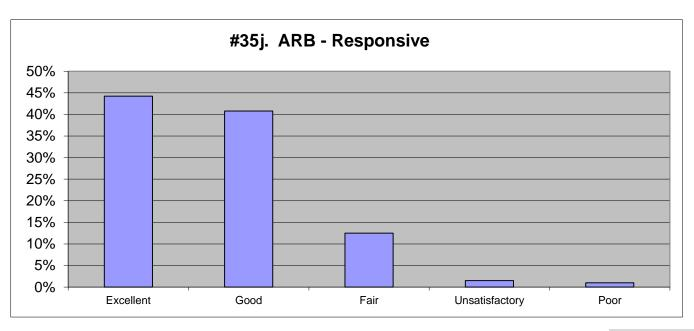
2021			2018		2015		2012	
Excellent	67%	788	73%	774	71%	512	74%	429
Good	28%	329	23%	244	23%	163	17%	98
Fair	3%	40	3%	36	4%	29	2%	13
Unsatisfactory	1%	13	0%	3	1%	6	2%	9
Poor	1%	<u>8</u>	<u>1%</u>	<u>10</u>	<u>1%</u>	<u>7</u>	<u>5%</u>	<u>27</u>
	100%	1178	100%	1067	100%	717	100%	576



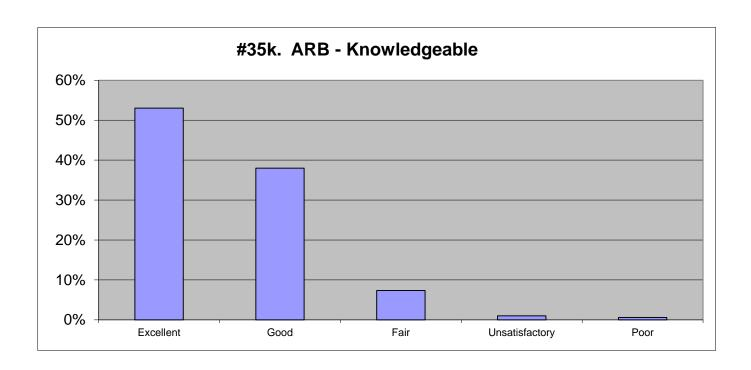
2021			2018		2015		2012	
Excellent	63%	759	71%	768	72%	523	73%	440
Good	28%	341	24%	255	21%	158	16%	95
Fair	5%	62	4%	40	5%	36	4%	24
Unsatisfactory	2%	23	1%	7	1%	5	2%	10
Poor	1%	<u>18</u>	<u>1%</u>	<u>13</u>	<u>1%</u>	<u>9</u>	<u>5%</u>	<u>29</u>
	100%	1203	101%	1083	100%	731	100%	598



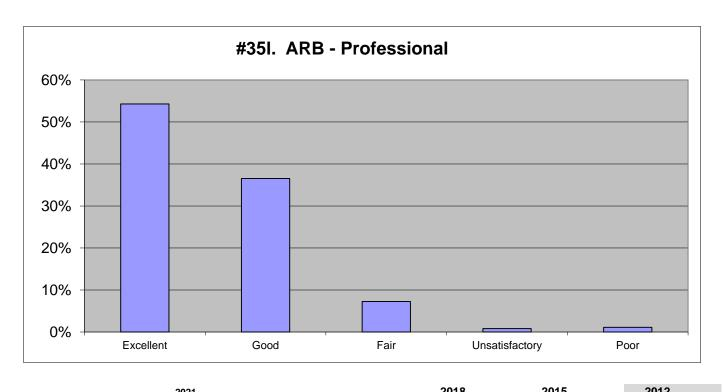
2021			2018		2015		2012	
Excellent	44%	466	44%	404	50%	2291	50%	217
Good	42%	445	39%	357	37%	216	31%	133
Fair	12%	129	13%	119	11%	64	12%	54
Unsatisfactory	2%	18	2%	14	1%	7	3%	11
Poor	1%	<u>11</u>	<u>2%</u>	<u>17</u>	<u>2%</u>	<u>13</u>	<u>4%</u>	<u>18</u>
	100%	1069	100%	911	101%	2591	100%	433



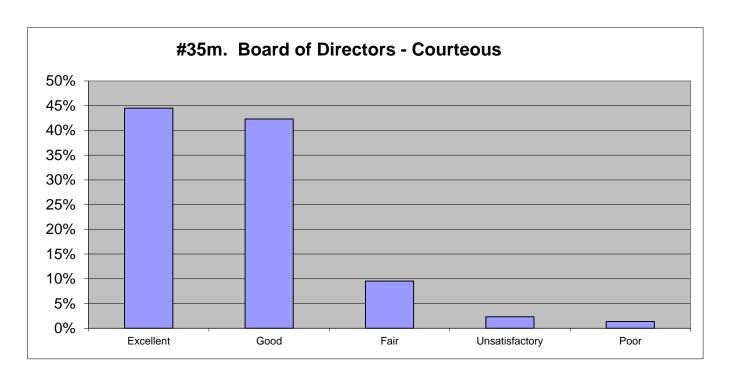
2021			2018		2015		2012	
Excellent	44%	439	44%	370	50%	268	48%	192
Good	41%	405	40%	331	36%	190	31%	127
Fair	12%	124	12%	98	10%	55	12%	50
Unsatisfactory	2%	15	3%	23	2%	11	4%	18
Poor	1%	<u>10</u>	<u>1%</u>	<u>12</u>	<u>2%</u>	<u>10</u>	<u>5%</u>	<u>22</u>
	100%	993	100%	834	100%	534	100%	409



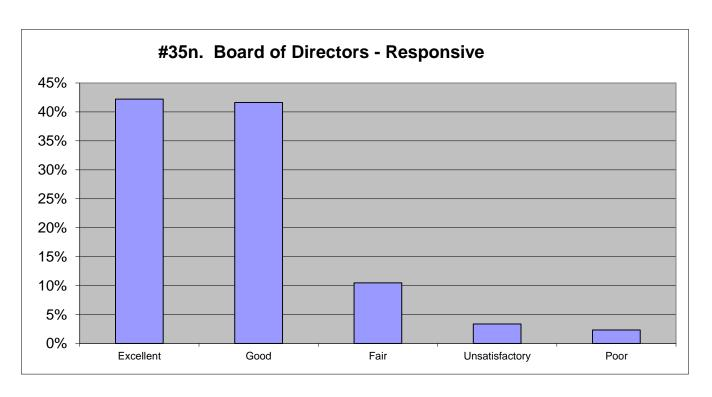
2021			2018		2015		2012	
Excellent	53%	526	52%	436	56%	305	52%	208
Good	38%	377	38%	314	33%	179	30%	123
Fair	7%	73	7%	58	8%	42	10%	39
Unsatisfactory	1%	10	2%	16	2%	9	3%	14
Poor	1%	<u>6</u>	<u>1%</u>	<u>9</u>	<u>1%</u>	<u>8</u>	<u>5%</u>	<u>21</u>
	100%	992	100%	833	100%	543	100%	405



	2021		2018		2015		2012	
Excellent	54%	532	53%	444	58%	318	51%	207
Good	37%	358	36%	307	31%	171	32%	132
Fair	7%	71	8%	69	8%	39	9%	35
Unsatisfactory	1%	8	2%	14	2%	9	3%	13
Poor	1%	<u>11</u>	<u>1%</u>	<u>9</u>	<u>1%</u>	<u>8</u>	<u>5%</u>	<u>21</u>
	100%	980	100%	843	100%	545	100%	408



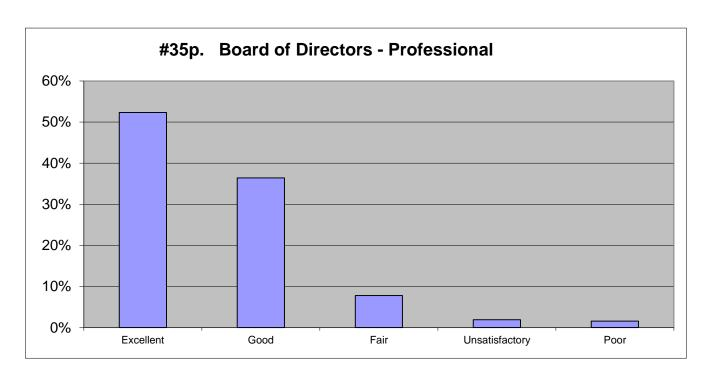
2021 2018		2015		2012	
Excellent 45% 425 51%	394	58%	307	63%	230
Good 42% 404 41%	320	36%	191	28%	101
Fair 10% 91 7%	53	5%	29	5%	17
Unsatisfactory 2% 22 0%	3	1%	5	2%	6
Poor 1% <u>13</u> <u>1%</u>	<u>4</u>	<u>1%</u>	<u>6</u>	<u>2%</u>	<u>8</u>
100% 955 100%	774	101%	538	100%	362



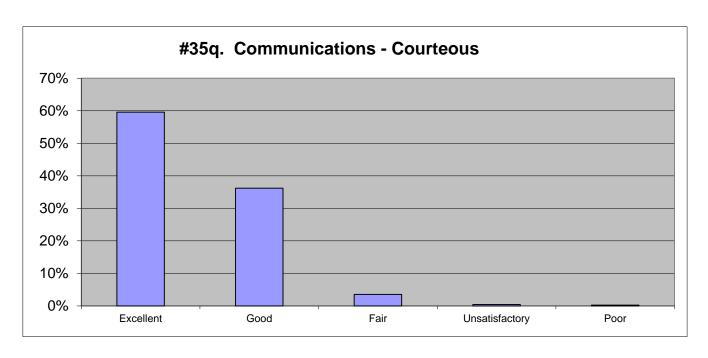
2021			2018		2015		2012	
Excellent	42%	363	56%	266	56%	266	60%	208
Good	42%	358	34%	164	34%	164	28%	95
Fair	10%	90	7%	31	7%	31	7%	25
Unsatisfactory	3%	29	1%	6	1%	6	1%	3
Poor	2%	<u>20</u>	<u>2%</u>	<u>8</u>	<u>2%</u>	<u>8</u>	<u>4%</u>	<u>13</u>
	100%	860	100%	475	100%	475	100%	344



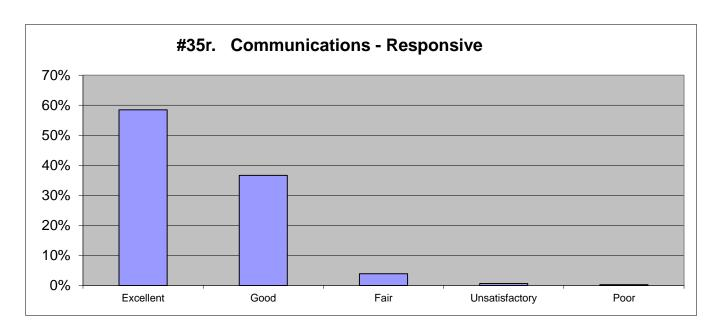
	2021		2018		2015		2012	
Excellent	50%	440	53%	371	60%	304	61%	213
Good	40%	353	41%	284	33%	166	28%	98
Fair	8%	69	5%	33	5%	23	7%	24
Unsatisfactory	1%	13	1%	6	1%	4	1%	3
Poor	1%	<u>10</u>	<u>0%</u>	<u>2</u>	<u>1%</u>	<u>6</u>	<u>3%</u>	<u>11</u>
	100%	885	100%	696	100%	503	100%	349



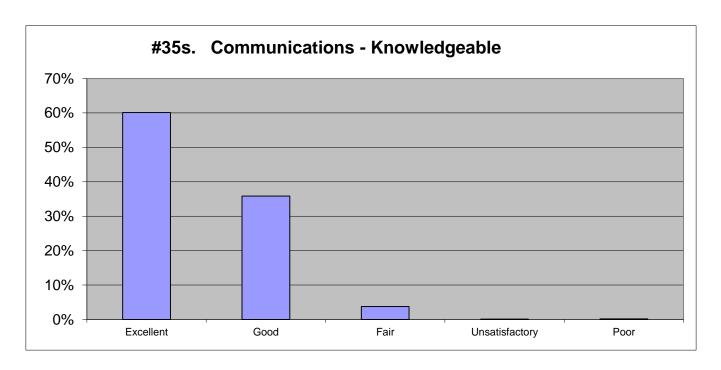
	2015		2012	
409	65%	337	64%	239
249	30%	154	27%	99
36	3%	7	5%	18
6	1%	7	1%	2
<u>2</u>	<u>1%</u>	<u>5</u>	<u>3%</u>	<u>10</u>
702	100%	510	100%	368
	249 36 6 <u>2</u>	409 65% 249 30% 36 3% 6 1% 2 1%	409 65% 337 249 30% 154 36 3% 7 6 1% 7 2 1% 5	409 65% 337 64% 249 30% 154 27% 36 3% 7 5% 6 1% 7 1% 2 1% 5 3%



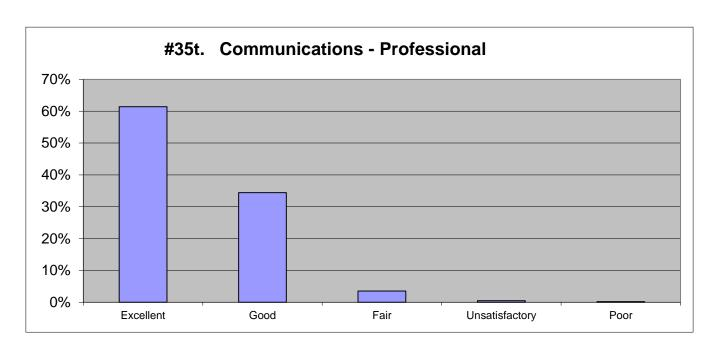
2021			2018		2015		2012	
Excellent	60%	719	62%	633	63%	420	69%	316
Good	36%	437	34%	350	33%	224	25%	117
Fair	4%	43	3%	35	4%	26	3%	14
Unsatisfactory	0%	5	0%	5	0%	1	1%	6
Poor	0%	<u>3</u>	<u>0%</u>	<u>4</u>	<u>0%</u>	<u>2</u>	<u>2%</u>	<u>11</u>
	100%	1207	99%	1027	100%	673	100%	464



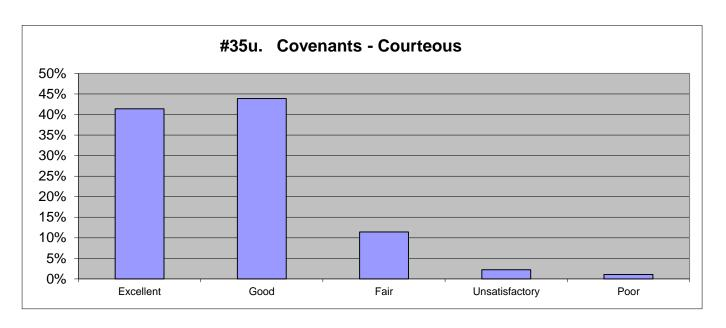
2021			2018		2015		2012	
Excellent	58%	630	58%	522	63%	378	66%	289
Good	37%	395	36%	326	33%	198	25%	110
Fair	4%	42	4%	36	4%	23	5%	20
Unsatisfactory	1%	7	0%	4	0%	0	1%	3
Poor	0%	<u>3</u>	<u>1%</u>	<u>6</u>	<u>0%</u>	<u>2</u>	<u>3%</u>	<u>11</u>
	100%	1077	99%	894	100%	601	100%	433



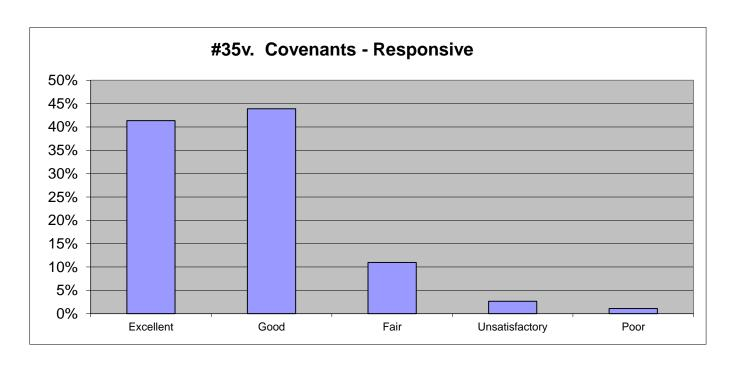
2021			2018		2015		2012	
Excellent	60%	642	60%	544	65%	386	65%	286
Good	36%	383	35%	316	30%	185	27%	118
Fair	4%	40	4%	33	4%	22	4%	16
Unsatisfactory	0%	1	0%	2	0%	1	1%	3
Poor	0%	<u>2</u>	<u>1%</u>	<u>5</u>	<u>1%</u>	<u>3</u>	<u>3%</u>	<u>11</u>
	100%	1068	100%	900	100%	597	100%	434



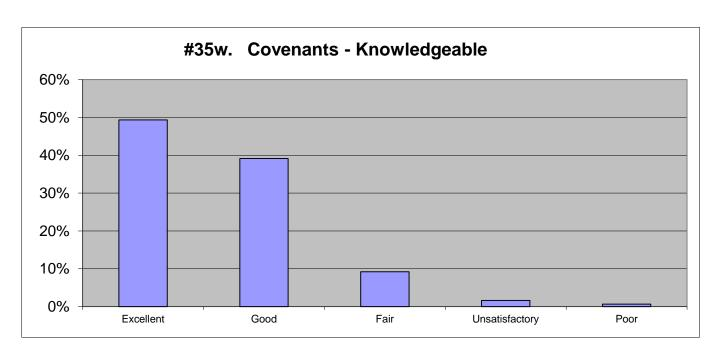
2021			2018		2015		2012	
Excellent	61%	648	63%	558	67%	397	69%	311
Good	34%	363	32%	287	30%	177	26%	117
Fair	4%	37	4%	37	3%	20	2%	11
Unsatisfactory	0%	5	0%	3	0%	0	1%	3
Poor	0%	<u>2</u>	<u>0%</u>	<u>4</u>	<u>0%</u>	<u>1</u>	<u>2%</u>	<u>11</u>
	100%	1055	99%	889	100%	595	100%	453



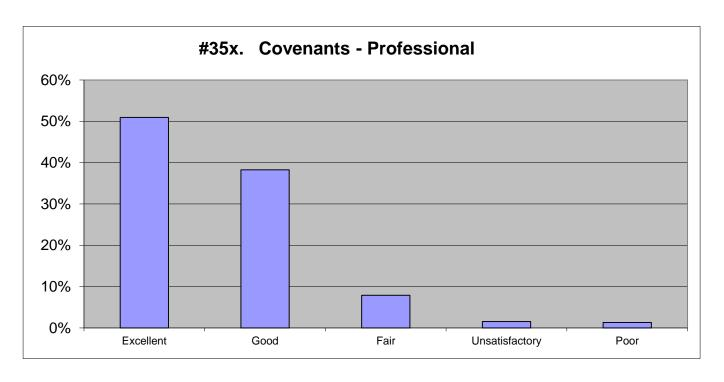
2021			2018		2015		2012	
Excellent	41%	427	42%	344	50%	278	51%	186
Good	44%	453	43%	355	36%	202	33%	118
Fair	11%	118	12%	99	11%	65	10%	36
Unsatisfactory	2%	23	2%	14	2%	9	2%	9
Poor	1%	<u>11</u>	<u>2%</u>	<u>15</u>	<u>1%</u>	<u>6</u>	<u>4%</u>	<u>13</u>
	100%	1032	101%	827	100%	560	100%	362



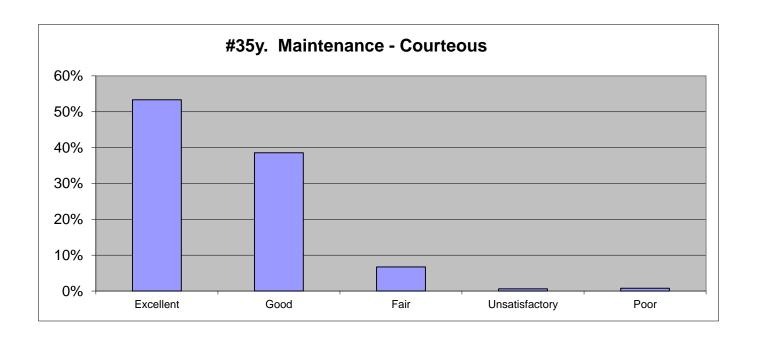
22021			2018		2015		2012	
Excellent	41%	373	42%	307	47%	236	48%	162
Good	44%	396	41%	299	36%	179	35%	115
Fair	11%	99	11%	78	14%	71	9%	29
Unsatisfactory	3%	24	4%	26	2%	8	4%	13
Poor	1%	<u>10</u>	<u>2%</u>	<u>14</u>	<u>1%</u>	<u>7</u>	<u>4%</u>	<u>14</u>
	100%	902	100%	724	100%	501	100%	333



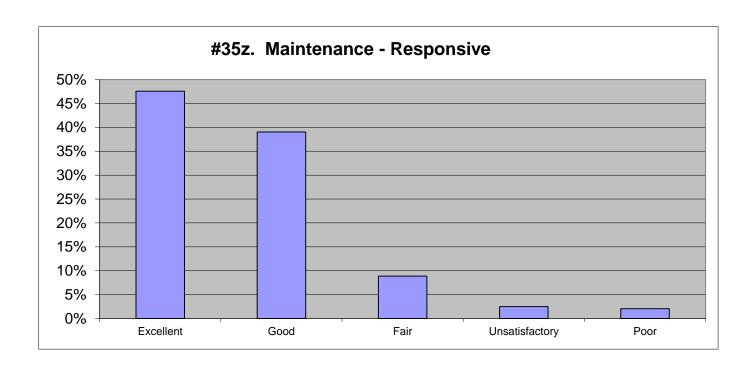
2021			2018		2015		2012	
Excellent	49%	450	50%	369	56%	284	54%	178
Good	39%	357	40%	294	33%	167	33%	108
Fair	9%	84	8%	56	9%	44	8%	26
Unsatisfactory	2%	15	1%	11	1%	5	2%	8
Poor	1%	<u>6</u>	<u>1%</u>	<u>6</u>	<u>1%</u>	<u>3</u>	<u>3%</u>	<u>10</u>
	100%	912	100%	736	100%	503	100%	330



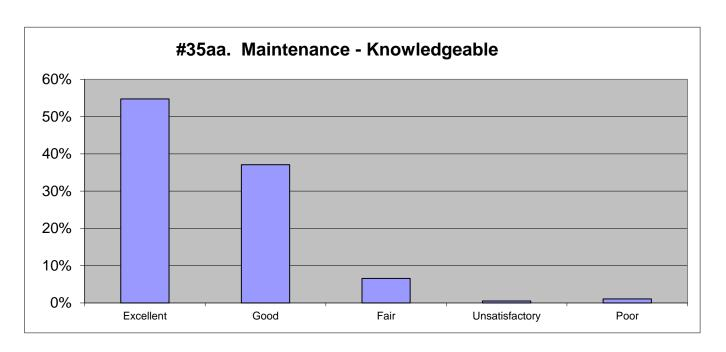
2021			2018		2015		2012	
Excellent	51%	458	52%	379	56%	288	55%	186
Good	38%	344	38%	274	33%	167	33%	114
Fair	8%	71	7%	52	9%	46	7%	24
Unsatisfactory	2%	14	2%	12	1%	5	2%	8
Poor	1%	<u>12</u>	<u>1%</u>	<u>9</u>	<u>1%</u>	<u>4</u>	<u>3%</u>	<u>10</u>
	100%	899	100%	726	100%	510	100%	342



2021			2018		2015		2012	
Excellent	53%	675	54%	594	60%	433	64%	350
Good	39%	488	36%	398	33%	241	25%	137
Fair	7%	85	7%	78	6%	43	5%	27
Unsatisfactory	1%	8	1%	13	1%	7	2%	9
Poor	1%	<u>10</u>	<u>1%</u>	<u>12</u>	<u>0%</u>	<u>3</u>	<u>4%</u>	<u>22</u>
	100%	1266	99%	1095	100%	727	100%	545



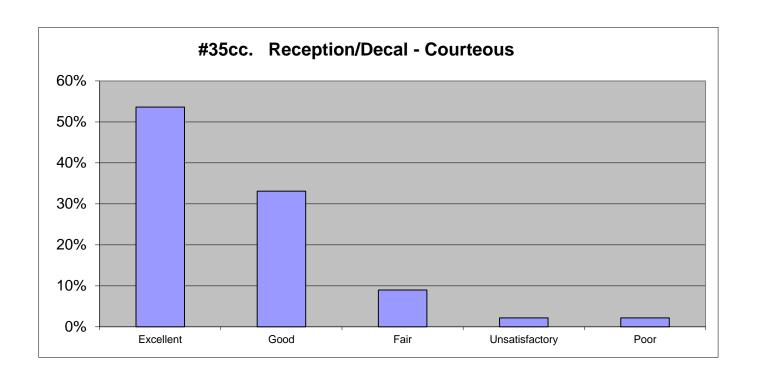
		2018		2015		2012	
48%	558	45%	458	54%	368	59%	290
39%	458	38%	390	34%	231	28%	141
9%	104	11%	115	8%	57	5%	27
2%	29	3%	29	3%	18	3%	13
2%	<u>24</u>	<u>3%</u>	<u>27</u>	<u>1%</u>	<u>4</u>	<u>5%</u>	<u>24</u>
100%	1173	100%	1019	100%	678	100%	495
	39% 9% 2% 2%	39% 458 9% 104 2% 29 2% <u>24</u>	48% 558 45% 39% 458 38% 9% 104 11% 2% 29 3% 2% 24 3%	48% 558 45% 458 39% 458 38% 390 9% 104 11% 115 2% 29 3% 29 2% 24 3% 27	48% 558 45% 458 54% 39% 458 38% 390 34% 9% 104 11% 115 8% 2% 29 3% 29 3% 2% 24 3% 27 1%	48% 558 45% 458 54% 368 39% 458 38% 390 34% 231 9% 104 11% 115 8% 57 2% 29 3% 29 3% 18 2% 24 3% 27 1% 4	48% 558 45% 458 54% 368 59% 39% 458 38% 390 34% 231 28% 9% 104 11% 115 8% 57 5% 2% 29 3% 29 3% 18 3% 2% 24 3% 27 1% 4 5%



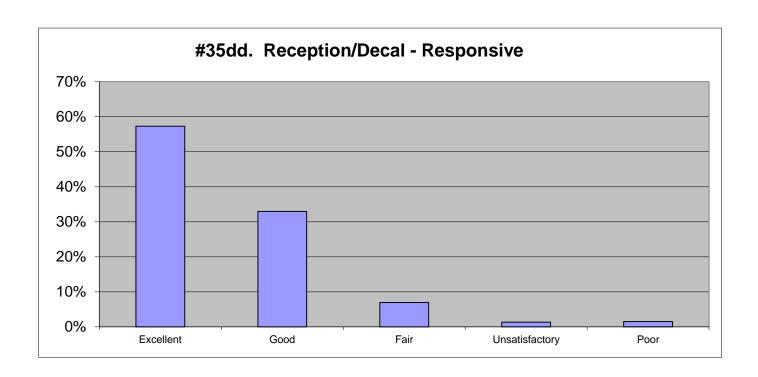
2021			2018		2015		2012	
Excellent	55%	617	52%	496	60%	376	64%	299
Good	37%	418	41%	389	33%	209	25%	118
Fair	7%	74	6%	55	5%	31	5%	23
Unsatisfactory	1%	6	1%	5	1%	9	2%	9
Poor	1%	<u>12</u>	<u>1%</u>	<u>11</u>	<u>1%</u>	<u>5</u>	<u>4%</u>	<u>21</u>
	100%	1127	101%	956	100%	630	100%	470



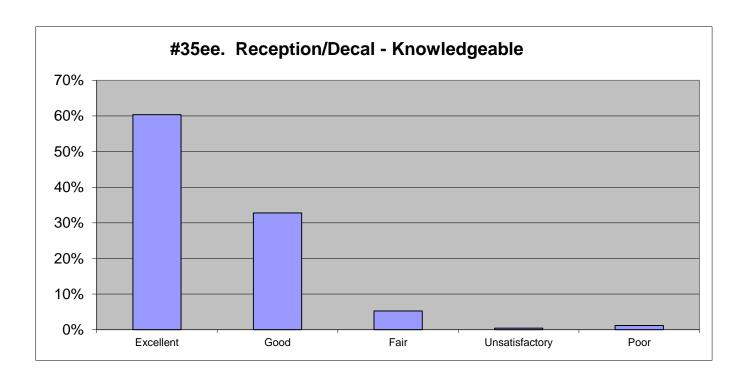
2021			2018		2015		2012	
Excellent	55%	631	56%	547	63%	419	63%	313
Good	36%	411	37%	359	30%	201	27%	134
Fair	7%	77	6%	55	6%	41	4%	21
Unsatisfactory	1%	11	1%	9	1%	10	2%	10
Poor	1%	<u>9</u>	<u>1%</u>	<u>12</u>	<u>0%</u>	<u>2</u>	<u>4%</u>	<u>21</u>
	100%	1139	101%	982	100%	673	100%	499



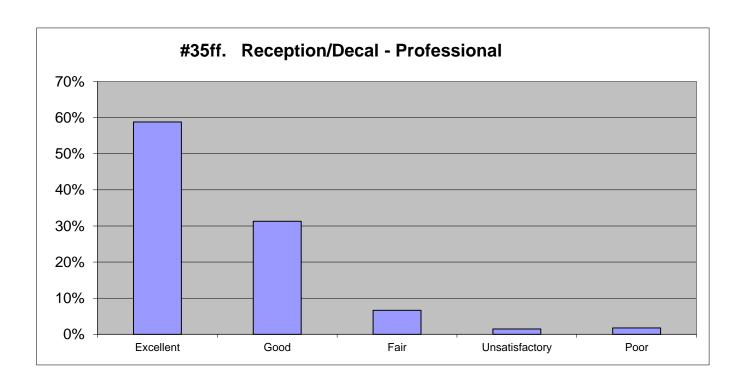
2021		2018		2015		2012	
Excellent 54	% 794	52%	726	59%	554	49%	397
Good 33	% 490	32%	440	28%	268	27%	220
Fair 9	% 133	11%	156	9%	90	12%	100
Unsatisfactory 2	% 32	2%	27	2%	21	5%	44
Poor 2	% <u>32</u>	<u>3%</u>	<u>35</u>	<u>2%</u>	<u>22</u>	<u>7%</u>	<u>57</u>
100	% 1481	100%	1384	100%	955	100%	818



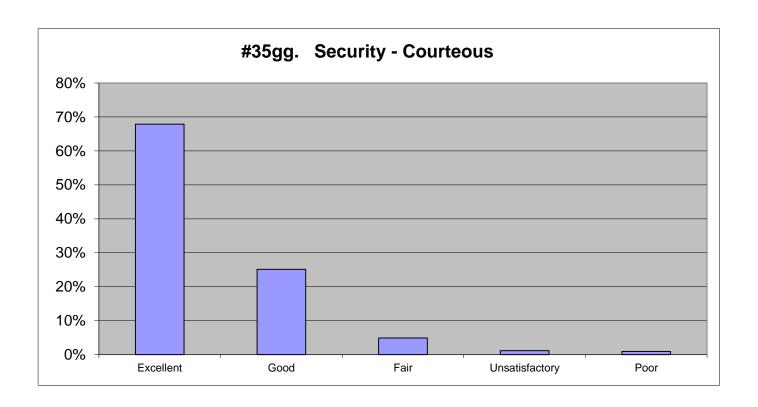
2021			2018		2015		2012	
Excellent	57%	807	56%	728	62%	550	52%	390
Good	33%	464	34%	434	28%	249	28%	214
Fair	7%	98	7%	94	8%	71	11%	84
Unsatisfactory	1%	19	1%	15	1%	11	4%	27
Poor	1%	<u>21</u>	<u>2%</u>	<u>21</u>	<u>1%</u>	<u>8</u>	<u>5%</u>	<u>39</u>
	100%	1409	100%	1292	100%	889	100%	754



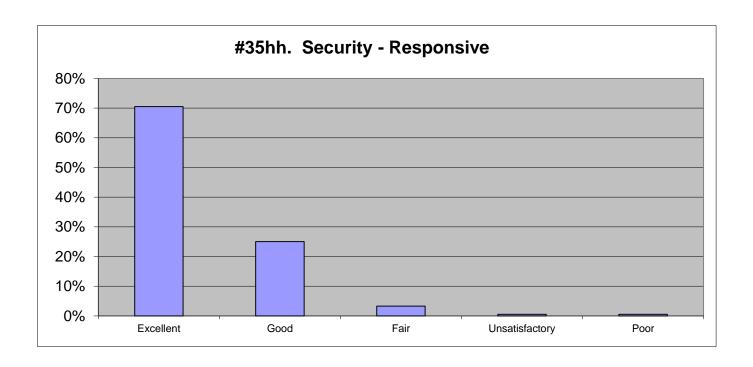
2021			2018		2015		2012	
Excellent	60%	818	61%	763	66%	566	58%	438
Good	33%	444	33%	413	28%	242	26%	189
Fair	5%	71	5%	58	5%	42	9%	63
Unsatisfactory	0%	6	1%	10	0%	4	3%	19
Poor	1%	<u>16</u>	<u>1%</u>	<u>11</u>	<u>1%</u>	<u>6</u>	<u>4%</u>	<u>32</u>
	100%	1355	101%	1255	100%	860	100%	741



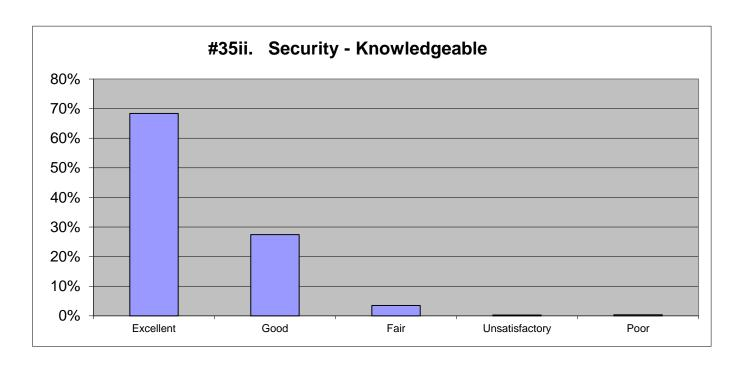
2021			2018		2015		2012	
Excellent	59%	804	56%	720	61%	545	51%	386
Good	31%	428	32%	408	27%	237	26%	200
Fair	7%	91	8%	101	8%	73	12%	91
Unsatisfactory	1%	20	2%	23	2%	15	4%	33
Poor	2%	<u>24</u>	<u>2%</u>	<u>28</u>	<u>2%</u>	<u>18</u>	<u>7%</u>	<u>51</u>
	100%	1367	100%	1280	100%	888	100%	761



2021			2018		2015		2012	
Excellent	68%	1040	66%	957	73%	729	70%	627
Good	25%	385	25%	362	20%	203	19%	169
Fair	5%	75	6%	93	5%	59	4%	36
Unsatisfactory	1%	18	1%	15	1%	7	2%	16
Poor	1%	<u>14</u>	<u>1%</u>	<u>18</u>	<u>1%</u>	<u>6</u>	<u>5%</u>	<u>40</u>
	100%	1532	99%	1445	100%	1004	100%	888
				_				



2021			2018		2015		2012	
Excellent	71%	1022	69%	935	78%	731	74%	600
Good	25%	363	24%	325	18%	172	17%	143
Fair	3%	48	5%	62	3%	29	3%	25
Unsatisfactory	1%	8	1%	11	1%	7	1%	12
Poor	1%	<u>8</u>	<u>1%</u>	<u>16</u>	<u>0%</u>	<u>3</u>	<u>5%</u>	<u>40</u>
	100%	1449	100%	1349	100%	942	100%	820



2021			2018		2015		2012	
Excellent	68%	935	66%	853	73%	655	70%	551
Good	27%	375	28%	356	23%	204	21%	170
Fair	4%	48	4%	51	3%	28	3%	22
Unsatisfactory	0%	4	1%	13	1%	5	1%	11
Poor	0%	<u>5</u>	<u>1%</u>	<u>13</u>	<u>0%</u>	<u>4</u>	<u>5%</u>	<u>37</u>
	100%	1367	100%	1286	100%	896	100%	791



2021			2018		2015		2012	
Excellent	69%	973	68%	913	74%	698	71%	586
Good	26%	366	24%	325	20%	185	18%	154
Fair	4%	51	6%	75	4%	42	4%	34
Unsatisfactory	1%	11	1%	20	1%	8	2%	19
Poor	1%	<u>10</u>	<u>1%</u>	<u>15</u>	<u>1%</u>	<u>5</u>	<u>5%</u>	<u>40</u>
	100%	1411	100%	1348	100%	938	100%	833