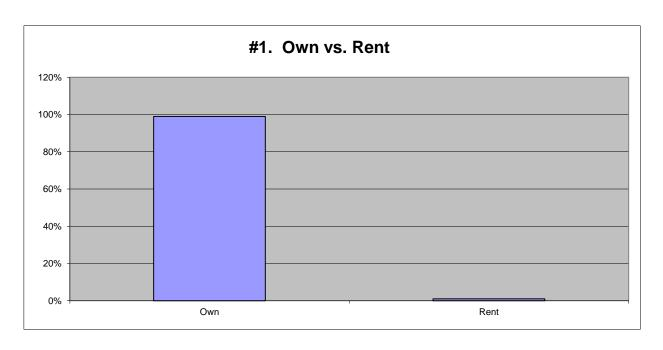


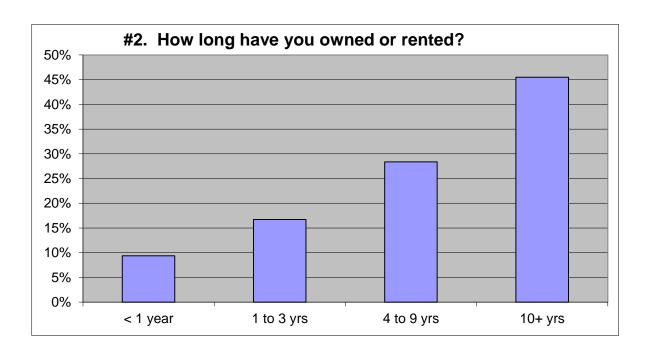
## Hilton Head Plantation 2018 Resident Opinion Questionnaire

**Survey Results** 

Hilton Head Plantation POA 7 Surrey Lane, Hilton Head Island, SC 29926 843-681-8800 www.hiltonheadplantation.com

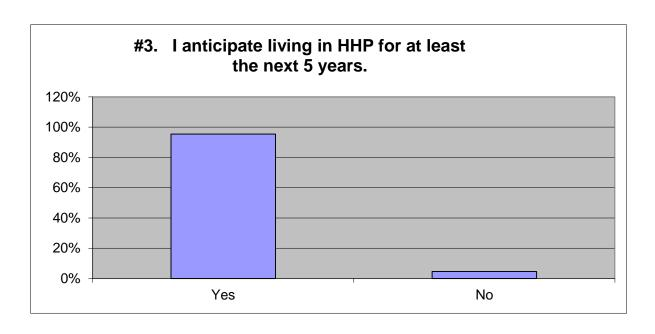


<b>2018</b> Own Rent	99% <u>1%</u> 100%	1717 <u>24</u> 1741	2015	98% Own <u>1%</u> Rent 99%	1136 <u>19</u> 1155
37 skipped			2012	98% Own <u>2%</u> Rent 100%	1034 <u>20</u> 1054
			2009	98% Own <u>2%</u> Rent 100%	954 <u>15</u> 969

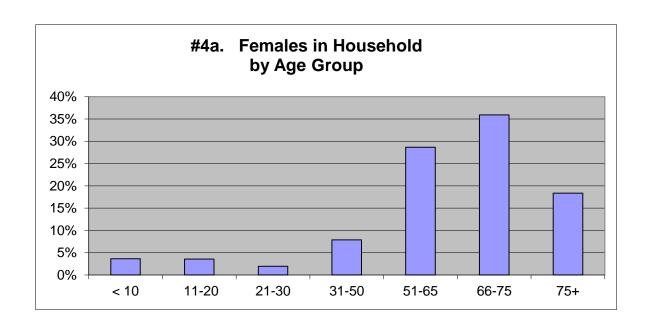


2018		
< 1 year	9%	162
1 to 3 yrs	17%	289
4 to 9 yrs	28%	490
10+ yrs	<u>46%</u>	<u> 786</u>
	100%	1727

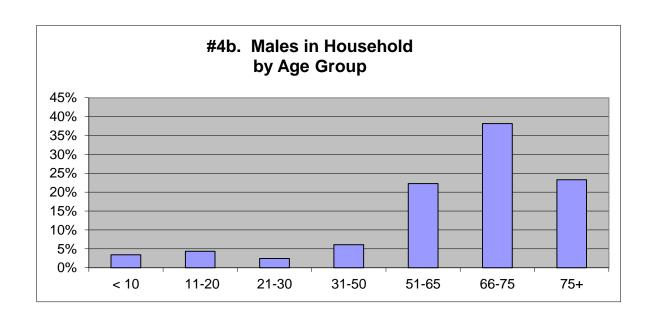
2015		2012		2009	
6%	74	7%	75	4%	35
17%	192	15%	154	13%	126
24%	270	24%	254	34%	326
<u>53%</u>	<u>613</u>	<u>54%</u>	<u>567</u>	<u>49%</u>	<u>480</u>
100%	1149	100%	1050	100%	967



2015 Yes No	95% <u>5%</u> 100%	1597 <u>92</u> 1689 65 skipped	2015	Yes No	95% <u>5%</u> 100%	1056 <u>51</u> 1107
			2012	Yes No	95% <u>5%</u> 100%	991 <u>47</u> 1038
			2009	Yes No	95% <u>5%</u> 100%	900 <u>47</u> 947

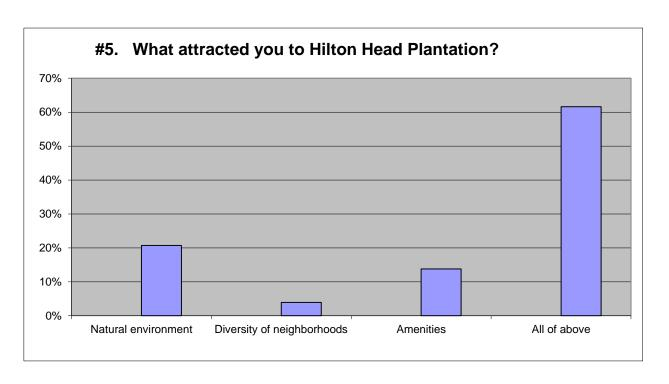


2018			2015		2012		2009	
< 10	4%	69	2%	30	11%		8%	80
11-20	4%	68	3%	31	4%		3%	33
21-30	2%	37	2%	19	2%		2%	16
31-50	8%	150	7%	83	7%		7%	78
51-65	29%	545	30%	368	32%		35%	370
66-75	36%	683	34%	412	27%		27%	288
75+	18%	<u>349</u>	22%	<u>264</u>	<u>19%</u>	<u>195</u>	18%	<u>195</u>
	100%	1901	100%	1207	102%	195	100%	1060



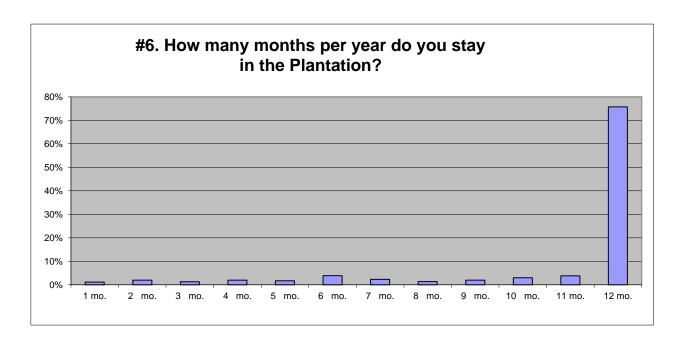
	2018		
< 10	3%	57	
11-20	4%	73	
21-30	2%	41	
31-50	6%	102	
51-65	22%	374	
66-75	38%	640	
75+	23%	<u>391</u>	
	100%	1678	

2015		2012		2009	
2%	20	9%	91	7%	65
3%	29	3%	34	3%	33
1%	17	1%	15	1%	12
6%	60	6%	65	6%	55
23%	246	24%	254	27%	258
37%	397	32%	320	30%	283
<u> 26%</u>	<u>299</u>	<u>25%</u>	<u>259</u>	<u>26%</u>	<u>238</u>
98%	1068	100%	1038	100%	944

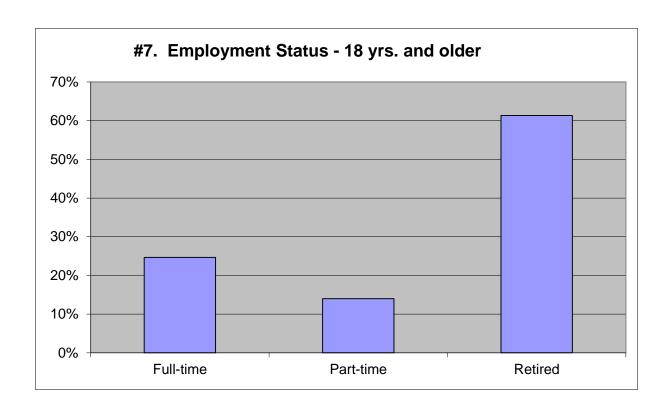


2018			2015		2012		2009	
Natural environment	21%	410	19%	250	17%	201	16%	151
Diversity of neighborhoods	4%	78	3%	41	3%	36	2%	23
Amenities	14%	273	13%	165	12%	141	4%	33
All of above	62%	1220	<u>65%</u>	<u>834</u>	<u>68%</u>	<u>775</u>	<u>78%</u>	<u>723</u>
	100%	1981	100	1290	100	1153	100%	930

(Note: Multiple answers were allowed.) 48 skipped

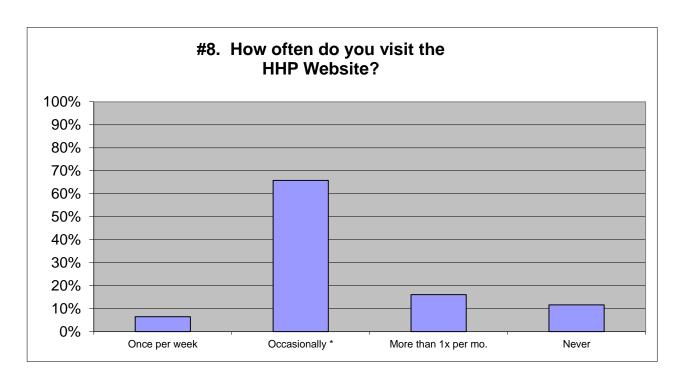


2018			2015		2012		2009	
1 mo.	1%	19	1%	13	1%	15	1%	6
2 mo.	2%	32	1%	13	2%	24	1%	14
3 mo.	1%	21	1%	7	2%	16	1%	12
4 mo.	2%	32	2%	22	2%	19	1%	9
5 mo.	2%	28	1%	15	2%	19	2%	19
6 mo.	4%	64	3%	35	3%	35	4%	34
7 mo.	2%	38	3%	31	2%	25	2%	21
8 mo.	1%	22	2%	24	2%	20	2%	20
9 mo.	2%	32	1%	13	2%	19	2%	18
10 mo.	3%	50	2%	24	2%	22	3%	27
11 mo.	4%	63	4%	43	4%	40	5%	45
12 mo.	<u>76%</u>	<u>1252</u>	<u>78%</u>	839	<u>76%</u>	792	<u>76%</u>	740
	100%	1653	99%	1079	100%	1046	100%	965
		101 skipped ques.						



	2018		2015		2012		2009	
Full-time	25%	516	24%	275	20%	390	19%	341
Part-time	14%	293	15%	175	11%	211	12%	208
Retired	61%	1284	<u>61%</u>	<u>686</u>	<u>69%</u>	<u>1350</u>	<u>69%</u>	<u>1236</u>
	100%	2093	100%	1136	100%	1951	100%	1785

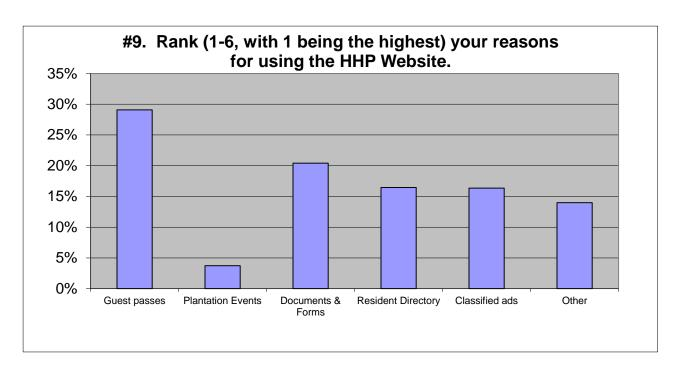
(Note: Survey Monkey used different data analysis methods than our previous surveys.)



2018		
Once per week	7%	111
Occasionally *	66%	1,122
More than 1x per mo.	16%	274
Never	<u>12%</u>	<u> 198</u>
	100%	1705

2015		2012		2009*	
9%	101	9%	95	11%	99
5%	56	4%	40	5%	49
60%	665	58%	591	50%	467
<u>26%</u>	<u>290</u>	<u>28%</u>	<u> 285</u>	<u>34%</u>	317
100%	1112	100%	1011	100%	932

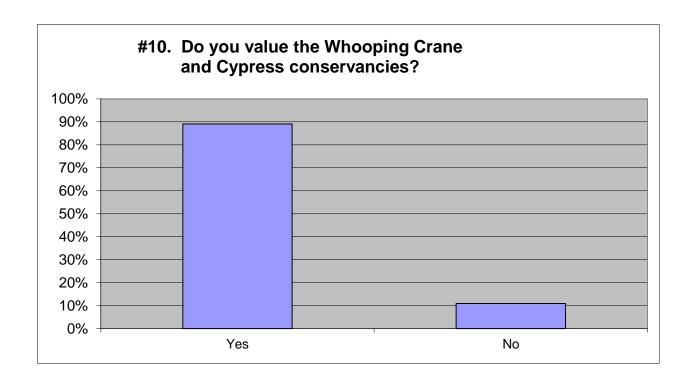
<sup>\*</sup> Question changed from More than 1x per week to occasionally in 2018 survey



	2018		2015		2012		2009	
Guest passes	29%	1164	60%	517	37%	474	36%	400
Plantation Events	4%	149	18%	149	25%	312	27%	305
Documents & Forms	20%	817	7%	57	14%	179	14%	156
Resident Directory	16%	659	4%	34	7%	91	9%	106
Classified ads	16%	655	5%	43	10%	121	8%	86
Other	14%	<u>560</u>	<u>6%</u>	<u>47</u>	<u>7%</u>	<u>94</u>	<u>6%</u>	<u>69</u>
	100%	4004	100%	847	100%	1271	100%	1122

256 skipped

(Note: Survey Monkey used different data analysis methods than our previous surveys.)



2012

95%

<u>5%</u> 100%

1024

<u>107</u> 1131 2009

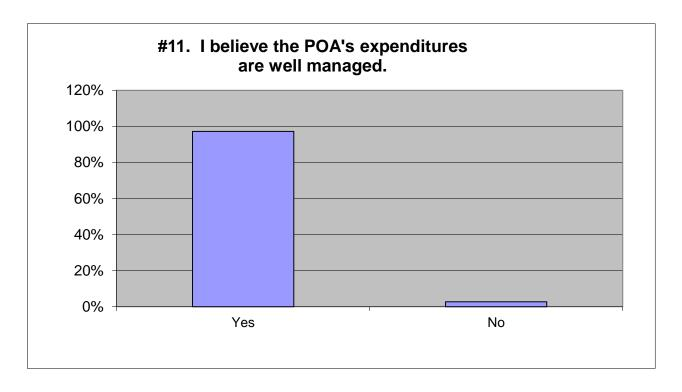
93%

<u>7%</u> 100%

976

<u>53</u> 1029 884 <u>63</u> 947

2018			2015
Yes	89%	1501	91%
No	<u>11%</u>	<u>184</u>	<u>9%</u>
	100%	1685	100%



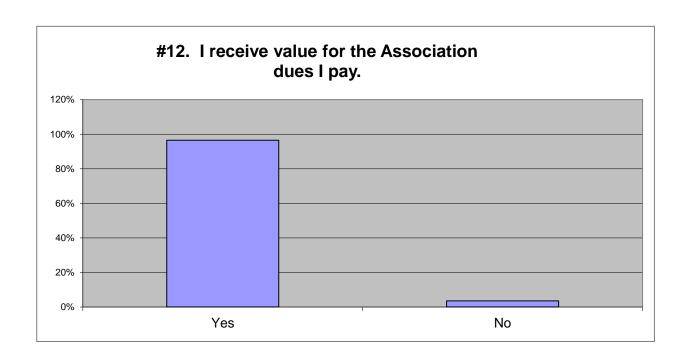
**2018** Yes No

97% 1586 3% 45 100% 1631 
 2015
 2012
 2009

 98%
 1082
 98%
 993
 96%
 869

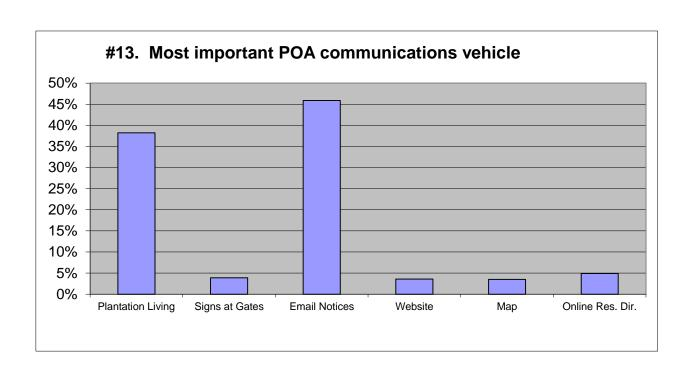
 2%
 27
 2%
 21
 4%
 32

 100%
 1109
 100%
 1014
 100%
 901



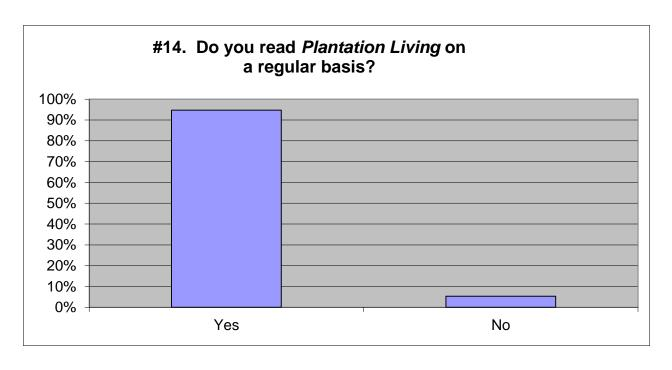
2018		
Yes	96%	1596
No	<u>4%</u>	<u>58</u>
	100%	1654

2015		2012		2009	
97%	1083	98%	992	96%	881
<u>3%</u>	<u>32</u>	<u>2%</u>	<u>22</u>	<u>4%</u>	<u>35</u>
100%	1115	100%	1014	100%	916

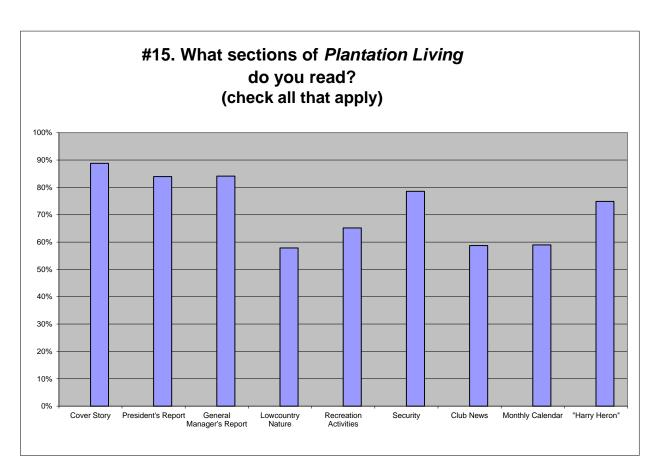


			2015		2012	2009
2018						
Plantation Living	38%	599	52%	569	37%	40%
Signs at Gates	4%	61	6%	65	18%	19%
Email Notices	46%	719	32%	345	22%	19%
Website	4%	56	3%	33	11%	10%
Мар	4%	55	3%	34	8%	9%
Online Res. Dir.	5%	<u>77</u>	4%	40	<u>4%</u>	<u>3%</u>
	100%	1567	100%	1086	100%	100%

(Note: Survey Monkey used different data analysis methods than our previous surveys.)



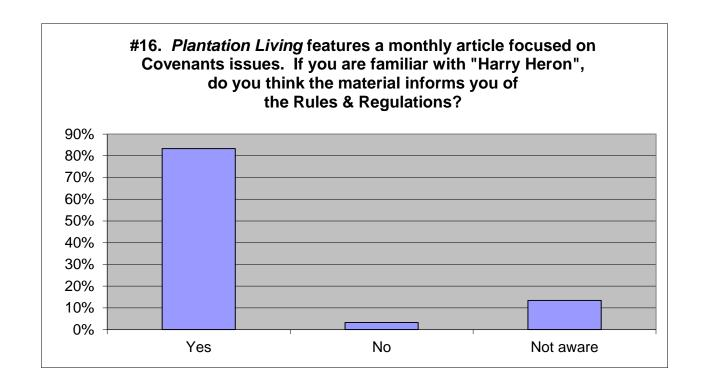
2018			2015		2012		2009	
Yes	95%	1547	97%	1057	97%	1008	99%	943
No	<u>5%</u>	<u>87</u>	<u>3%</u>	<u>35</u>	<u>3%</u>	<u>27</u>	<u>1%</u>	<u>11</u>
	100%	1634	100%	1092	100%	1035	100%	954
		120 skipped						



2018			2015	2012		2009	
Cover Story	89%	1458	92% 1022	15%		16%	
President's Report	84%	1378	90% 1000	14%		15%	
General Manager's Report	84%	1381	89% 986	14%		15%	
Lowcountry Nature	58%	950	65% 726	12%	Nature	13%	Feature
Recreation Activities	65%	1070	69% 764	11%		11%	
Security	79%	1290	86% 955	14%	Security	11%	Nature
Club News	59%	964	64% 715	11%		10%	
Monthly Calendar	59%	968	<u>60%</u> 665	<u>9%</u>		<u>9%</u>	
"Harry Heron"	75%	1229	80% 892	100%		100%	

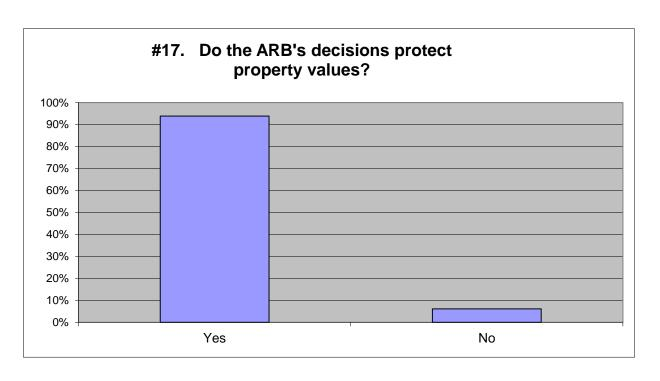
(2018: Multipled answers allowed)

(Note: Survey Monkey used different data analysis methods than our previous surveys.)

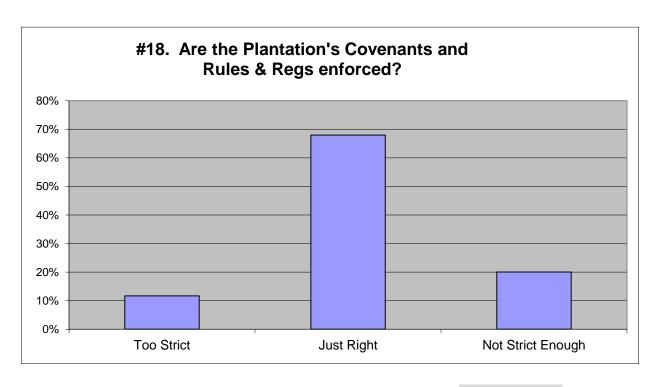


2018		
Yes	83%	1386
No	3%	54
Not aware	<u>13%</u>	223
	100%	1663

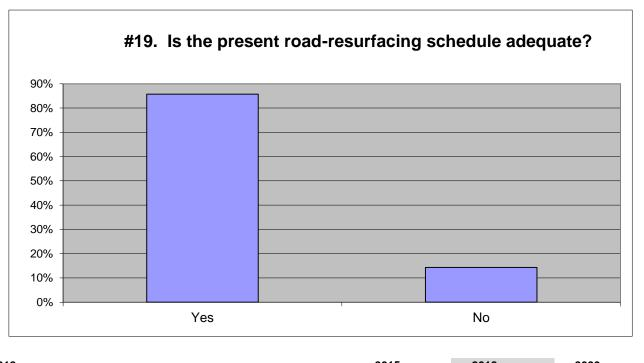
2015		2012		2009	
83%	983	90%	930	88%	822
4%	49	3%	34	3%	31
<u>8%</u>	<u>95</u>	<u>7%</u>	<u>75</u>	<u>9%</u>	<u>84</u>
95%	1127	100%	1039	100%	937



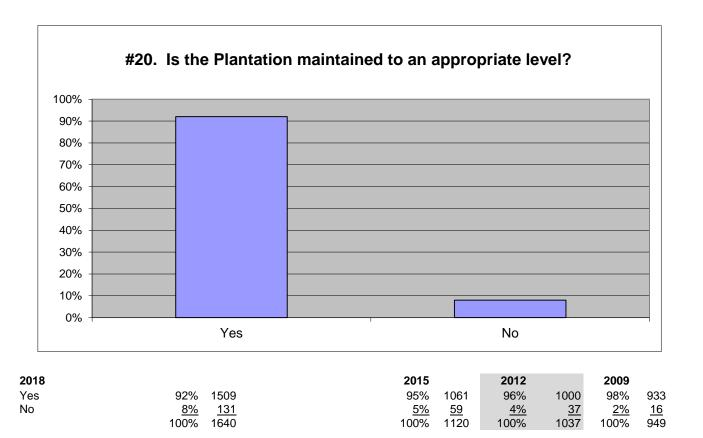
2018			2015		2012		2009	
Yes	94%	1489	94%	1021	93%	923	95%	851
No	<u>6%</u>	<u>97</u>	<u>6%</u>	<u>65</u>	<u>7%</u>	<u>73</u>	<u>5%</u>	<u>48</u>
	100%	1586	100%	1086	100%	996	100%	899

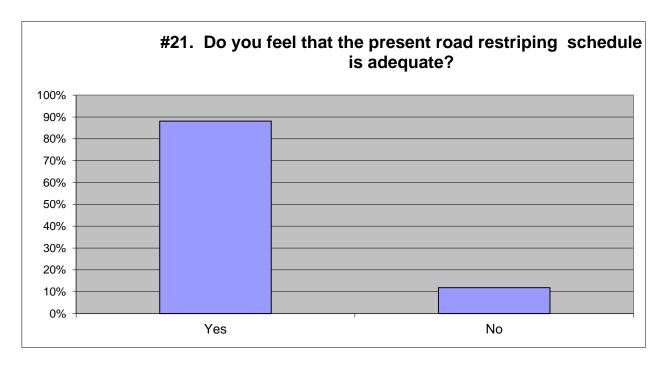


2015		2012		2009	
8%	93	10%	104	12%	108
71%	776	70%	711	69%	639
<u>21%</u>	<u>227</u>	<u>20%</u>	<u>202</u>	<u>19%</u>	<u>177</u>
100%	1096	100%	1017	100%	924
	71% <u>21%</u>	8% 93 71% 776 <u>21%</u> <u>227</u>	8% 93 10% 71% 776 70% <u>21%</u> <u>227</u> <u>20%</u>	8%     93     10%     104       71%     776     70%     711       21%     227     20%     202	8%     93     10%     104     12%       71%     776     70%     711     69%       21%     227     20%     202     19%



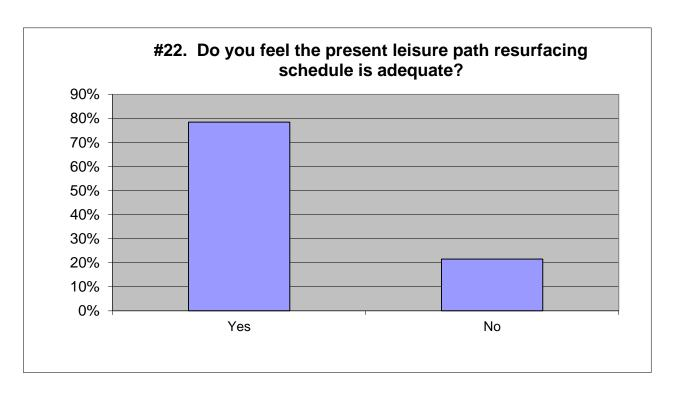
2018			2015		2012		2009	
Yes	86%	1384	87%	963	95%	973	98%	911
No	<u>14%</u>	<u>231</u>	<u>13%</u>	<u>144</u>	<u>5%</u>	<u>51</u>	<u>2%</u>	<u>22</u>
	100%	1615	100%	1107	100%	1024	100%	933





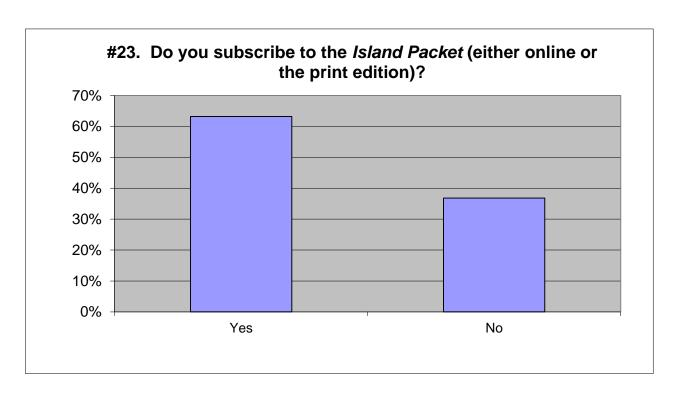
2018		2015	2012	
Yes 88%	1420	90% 9	93%	938
No <u>12%</u>	<u>191</u>	10% 1	06 <u>7%</u>	<u>73</u>
100%	1611	100% 10	100%	1011

2009 no question

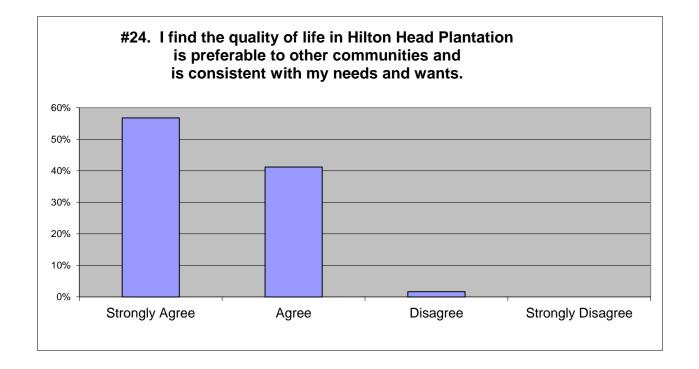


2015			2015		2012	
Yes	78%	1226	85%	914	90%	896
No	<u>22%</u>	<u>336</u>	15%	161	<u>10%</u>	<u>105</u>
	100%	1562	100%	1075	100%	1001

2009 no question

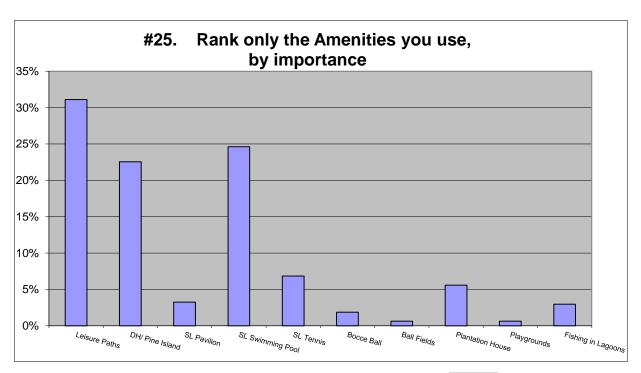


2018		2015	New question in 2015
Yes	63% 1035	74% 82	7
No	<u>37%</u> <u>603</u>	26% 29	6
	100% 1638	100% 112	3

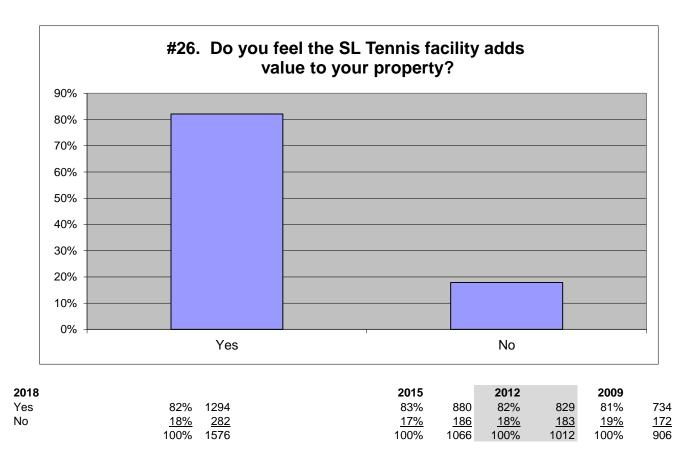


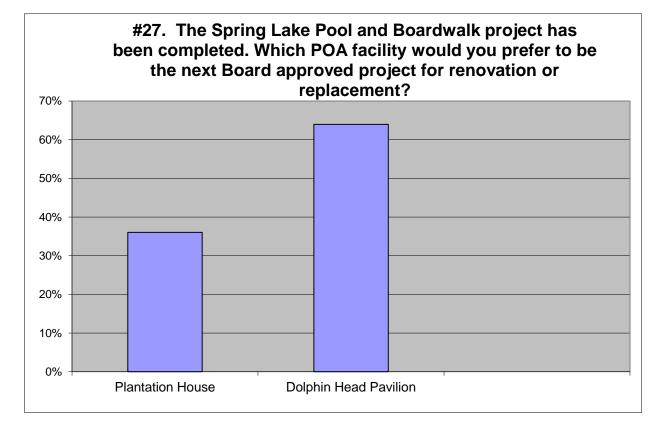
2015		
Strongly Agree	57%	926
Agree	41%	672
Disagree	2%	27
Strongly Disagree	<u>0%</u>	<u>6</u>
	100%	1631

2015		2012		2009	
62%	693	63%	651	60%	564
36%	396	36%	372	39%	366
1%	14	1%	13	1%	11
<u>1%</u>	<u>8</u>	<u>0%</u>	<u>3</u>	<u>0%</u>	<u>1</u>
100%	1111	100%	1039	100%	942



2018			2015	2012		2009
Leisure Paths	31%	451	31%	22%	Leisure Paths	35%
DH/ Pine Island	23%	327	29%	22%	DH/ Pine Isl	29%
SL Pavilion	3%	47	5%	11%	PH/SL	15%
SL Swimming Pool	25%	357	12%	10%	SL Pool	10%
SL Tennis	7%	99	7%	8%	Tennis	8%
Bocce Ball	2%	27	2%	6%	Bocce	1%
Ball Fields	1%	9	1%	4%	Ball Fields	1%
Plantation House	6%	81	10%	6%	Shuffleboard	<u>1%</u>
Playgrounds	1%	9	1%	5%		100%
Fishing in Lagoons	3%	<u>43</u>	2%	<u>6%</u>		
	100%	1450	100%	100%		





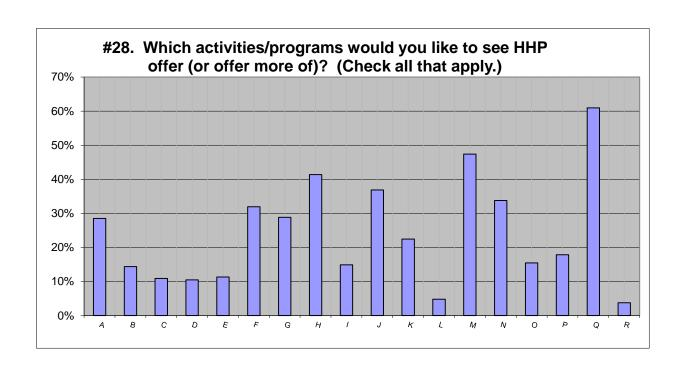
2018			
Plantation House	36%	545	
Dolphin Head Pavilion	64%	967	
	100%	1512	

<sup>\*</sup> Gate Houses removed in 2018 Survey

2015

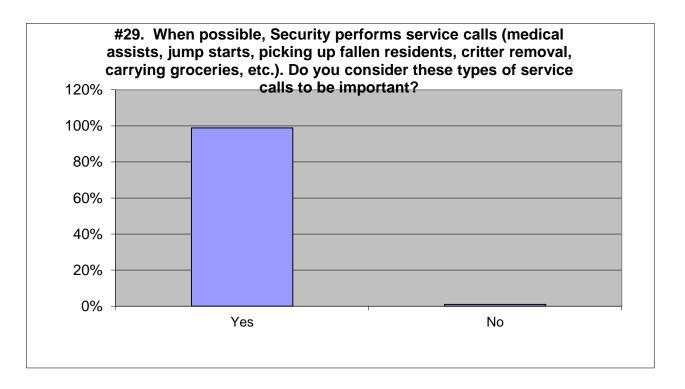
Plantation House	39%	413%
Dolphin Head Pavilion	51%	538%
<u> Gate Houses</u>	<u>10%</u>	103%
	100%	1054%

New Question in 2015 242 Skipped



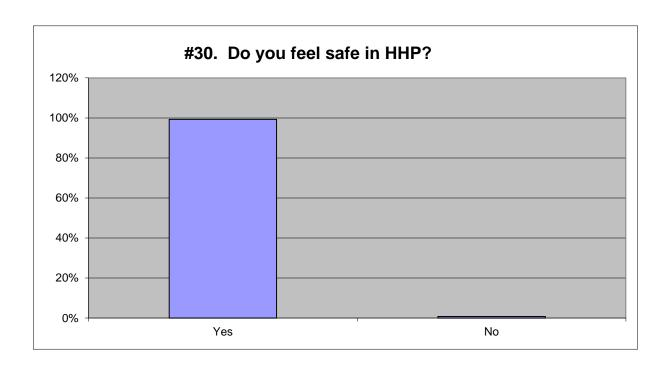
		Individuals	Legend:
Α	29%	393	A - Movie nights
В	14%	198	B - Dinner dances
С	11%	150	C - Overnight trips
D	10%	144	D - Kid-friendly events
E	11%	156	E - Themed Bingo nights
F	32%	440	F - Community Yard Sales
G	29%	398	G - Cooking demonstrations
Н	41%	570	H - Health/Wellness programs
1	15%	205	<ul><li>I - Pool parties</li></ul>
J	37%	508	J - Fitness classes
K	22%	309	K - Off-Plantation trips
L	5%	66	L - Teen/Tween events
M	47%	653	M - Educational seminars
N	34%	465	N - Theater/Performing Arts
0	15%	213	O - Sporting events
Р	18%	246	P - Golf events
Q	61%	840	Q - Concerts
R	4%	52	R - Other

## **Multiple Answers Accepted**



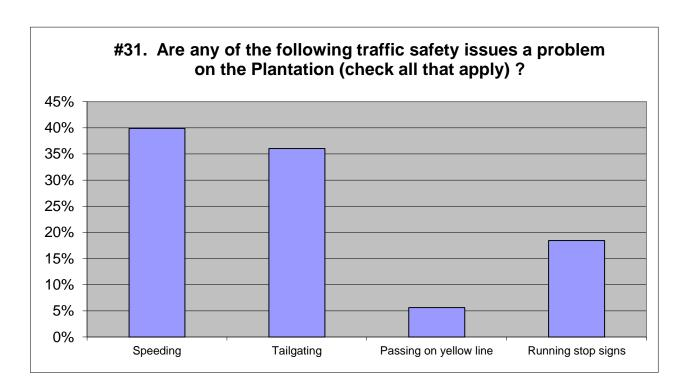
2018			2015		2012	
Yes	99%	1602	99%	1096	98%	1022
No	<u>1%</u>	<u>18</u>	1%	14	<u>2%</u>	<u>17</u>
	100%	1620	100%	1110	100%	1039

134 Skipped



2018		2015		2012		2009	
Yes 99%	1594	99%	1074	98%	1028	98%	940
No <u>1%</u>	<u>12</u>	<u>1%</u>	<u>10</u>	<u>2%</u>	<u>18</u>	<u>2%</u>	<u>15</u>
100%	1606	100%	1084	100%	1046	100%	955

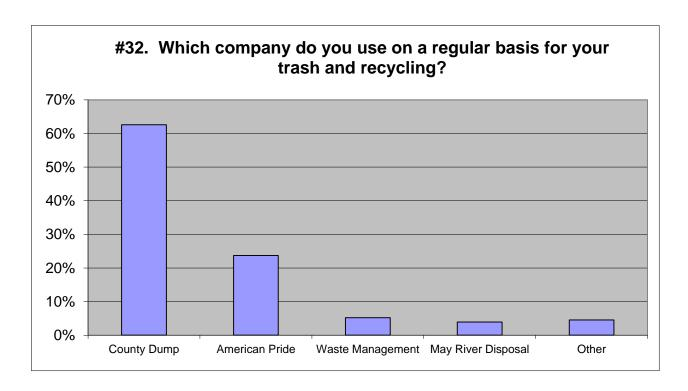
148 Skipped



2018			2015		2012	
Speeding	40%	653	36%	340	36%	340
Tailgating	36%	590	41%	377	41%	377
Passing on yellow line	6%	92	6%	60	6%	60
Running stop signs	18%	<u>302</u>	<u>17%</u>	<u>156</u>	<u>17%</u>	<u>156</u>
	100%	1637	100%	933	100%	933

Multiple Answers Accepted 766 Skipped

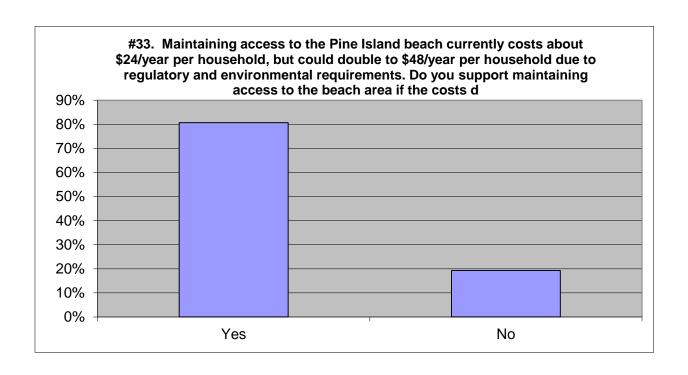
Question not asked in 2009



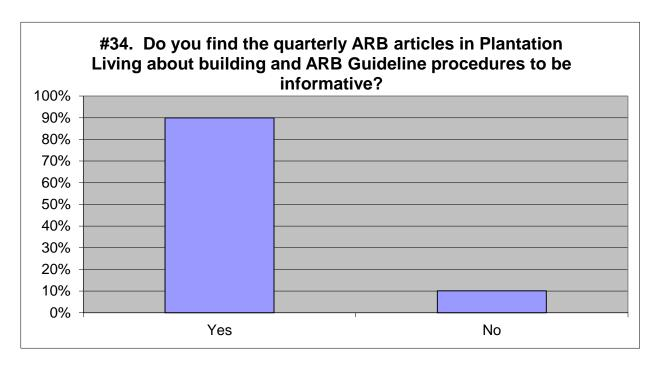
2018		
County Dump	63%	994
American Pride	24%	337
Waste Management	5%	83
May River Disposal	4%	62
Other	<u>5%</u>	<u>72</u>
	100%	1548

2015	
54%	569
19%	196
6%	58
4%	43
15%	154
98%	1020

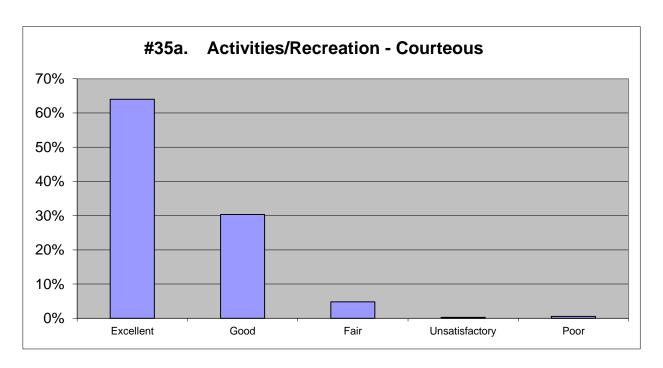
PPI Property Preservation 1% (taken out of 2018 survey) I2Recycle 4% (taken out of 2018 survey) Pro Disposal 15% (taken out of 2018 survey)



Yes 81% 1280 No <u>19%</u> 306 100% 1586 New question in 2018

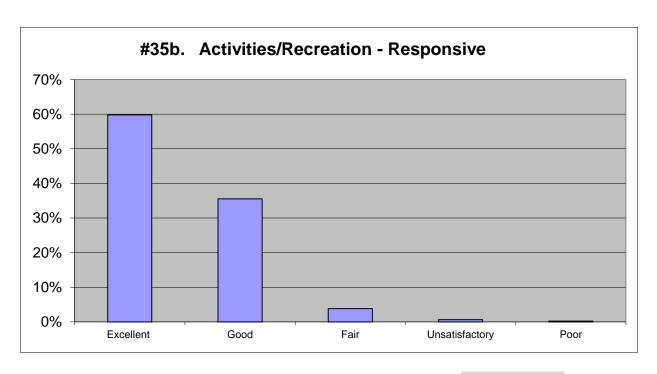


2018			2015	
Yes	90%	1383	60%	428
No	<u>10%</u>	<u>155</u>	40%	283
	100%	1538	100%	711

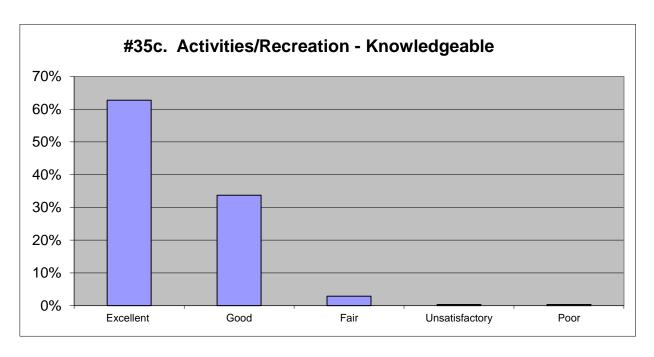


		20
64%	667	68
30%	316	29
5%	50	3
0%	3	(
1%	<u>6</u>	<u>(</u>
100%	<u>1042</u>	100
	30% 5% 0% 1%	30% 316 5% 50 0% 3 1% <u>6</u>

	2009		2012		2015
365	75%	433	74%	500	68%
105	22%	107	18%	210	29%
5	1%	20	3%	22	3%
5	1%	8	1%	1	0%
<u>6</u>	<u>1%</u>	<u>21</u>	<u>4%</u>	<u>2</u>	<u>0%</u>
486	100%	589	100%	735	100%

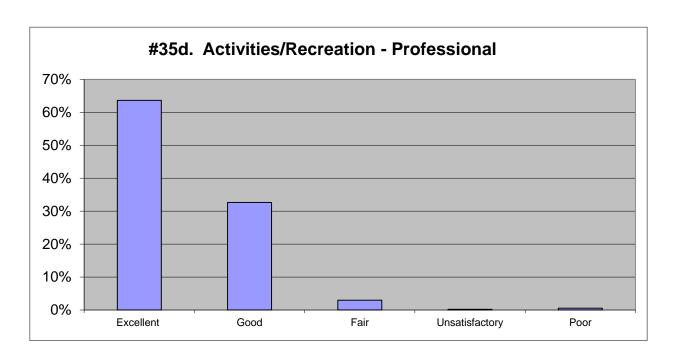


2018			2015		2012		2009	
Excellent	60%	565	66%	436	69%	372	69%	304
Good	36%	336	30%	200	21%	115	25%	111
Fair	4%	36	4%	25	4%	24	3%	13
Unsatisfactory	1%	6	0%	0	2%	9	2%	8
Poor	0%	<u>2</u>	<u>0%</u>	<u>1</u>	<u>4%</u>	<u>22</u>	<u>1%</u>	<u>5</u>
	100%	945	100%	662	100%	542	100%	441

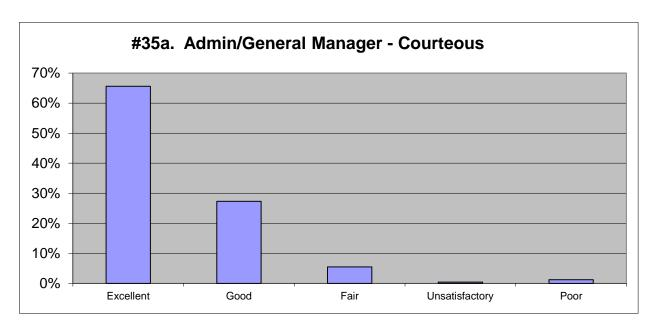


2018		
Excellent	63%	588
Good	34%	316
Fair	3%	27
Unsatisfactory	0%	3
Poor	0%	<u>3</u>
	100%	937

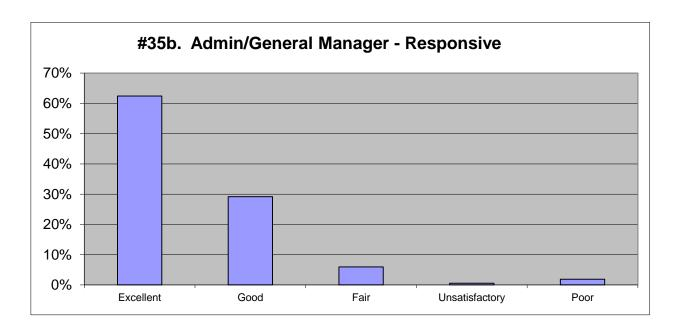
2015		2012		2009	
71%	464	70%	374	70%	304
26%	170	20%	109	25%	109
3%	21	4%	19	3%	11
0%	0	2%	8	2%	7
<u>0%</u>	<u>3</u>	<u>4%</u>	<u>20</u>	<u>0%</u>	<u>3</u>
100%	658	100%	530	100%	434



2018			2015		2012		2009	
Excellent	64%	602	71%	485	70%	383	74%	322
Good	33%	309	24%	166	20%	107	22%	96
Fair	3%	28	4%	26	4%	21	2%	9
Unsatisfactory	0%	2	0%	0	2%	9	1%	5
Poor	1%	<u>5</u>	<u>1%</u>	<u>5</u>	<u>4%</u>	<u>22</u>	<u>1%</u>	<u>5</u>
	100%	946	100%	682	100%	542	100%	437

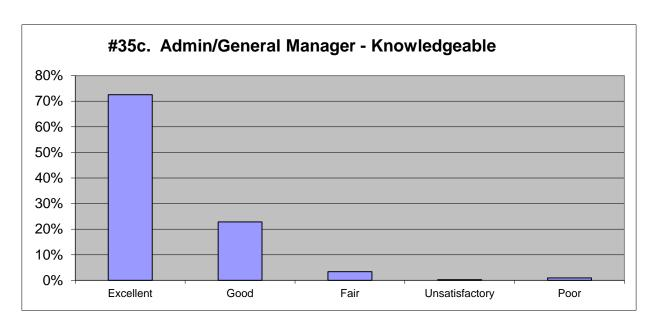


2018			2015		2012		2009	
Excellent	66%	769	67%	518	69%	425	70%	363
Good	27%	320	25%	197	19%	115	23%	121
Fair	5%	64	6%	44	6%	38	3%	14
Unsatisfactory	0%	5	1%	8	2%	15	2%	9
Poor	1%	<u>14</u>	<u>1%</u>	9	<u>4%</u>	<u>25</u>	<u>2%</u>	<u>10</u>
	100%	1172	100%	776	100%	618	100%	517



2018			2015
Excellent	62%	662	64%
Good	29%	309	27%
Fair	6%	63	7%
Unsatisfactory	1%	6	1%
Poor	2%	<u>20</u>	<u>1%</u>
	100%	1060	100%

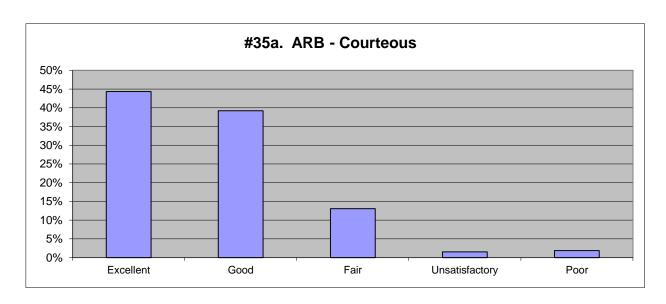
2015		2012		2009	
64%	446	68%	384	68%	315
27%	186	19%	111	24%	114
7%	49	6%	37	4%	20
1%	6	3%	17	2%	9
<u>1%</u>	<u>10</u>	<u>4%</u>	<u>24</u>	<u>2%</u>	<u>11</u>
100%	697	100%	573	100%	469



2018			2015		2012		2009	
Excellent	73%	774	71%	512	74%	429	75%	351
Good	23%	244	23%	163	17%	98	20%	96
Fair	3%	36	4%	29	2%	13	2%	10
Unsatisfactory	0%	3	1%	6	2%	9	1%	3
Poor	1%	<u>10</u>	<u>1%</u>	<u>7</u>	<u>5%</u>	<u>27</u>	<u>2%</u>	<u>11</u>
	100%	1067	100%	717	100%	576	100%	471

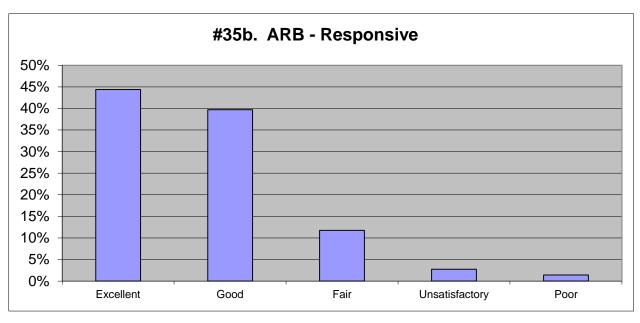


2018			2015		2012		2009	
Excellent	71%	768	72%	523	73%	440	75%	362
Good	24%	255	21%	158	16%	95	20%	98
Fair	4%	40	5%	36	4%	24	1%	7
Unsatisfactory	1%	7	1%	5	2%	10	2%	11
Poor	1%	<u>13</u>	<u>1%</u>	<u>9</u>	<u>5%</u>	<u>29</u>	<u>2%</u>	<u>10</u>
	100%	1083	100%	731	100%	598	100%	488

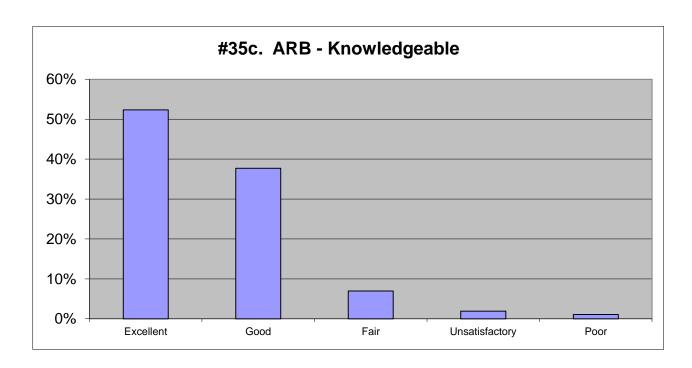


2018		
Excellent	44%	404
Good	39%	357
Fair	13%	119
Unsatisfactory	2%	14
Poor	2%	<u>17</u>
	100%	911

2015		2012		2009	
50%	2291	50%	217	53%	200
37%	216	31%	133	28%	105
11%	64	12%	54	14%	54
1%	7	3%	11	3%	13
<u>2%</u>	<u>13</u>	<u>4%</u>	<u>18</u>	<u>2%</u>	<u>8</u>
101%	2591	100%	433	100%	380

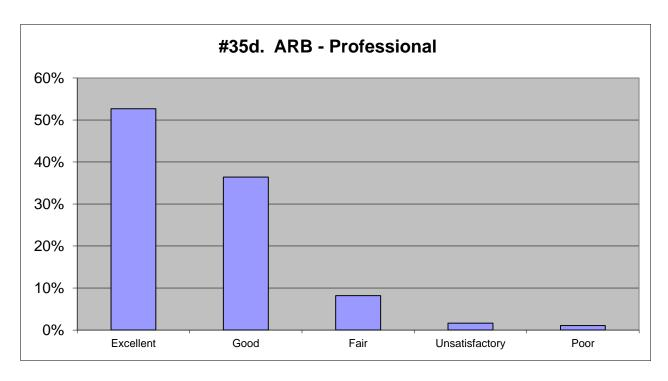


2018			2015		2012		2009	
Excellent	44%	370	50%	268	48%	192	48%	170
Good	40%	331	36%	190	31%	127	31%	111
Fair	12%	98	10%	55	12%	50	15%	53
Unsatisfactory	3%	23	2%	11	4%	18	4%	14
Poor	1%	<u>12</u>	<u>2%</u>	<u>10</u>	<u>5%</u>	<u>22</u>	<u>2%</u>	<u>6</u>
	100%	834	100%	534	100%	409	100%	354



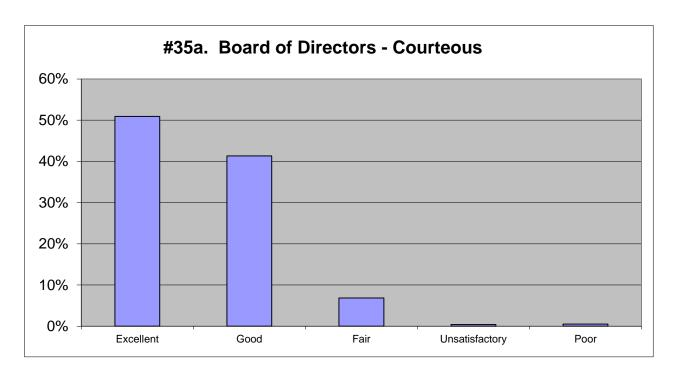
2018		
Excellent	52%	436
Good	38%	314
Fair	7%	58
Unsatisfactory	2%	16
Poor	1%	<u>9</u>
	100%	833

2015		2012		2009	
56%	305	52%	208	51%	180
33%	179	30%	123	30%	107
8%	42	10%	39	12%	43
2%	9	3%	14	4%	15
<u>1%</u>	<u>8</u>	<u>5%</u>	<u>21</u>	<u>3%</u>	<u>11</u>
100%	543	100%	405	100%	356



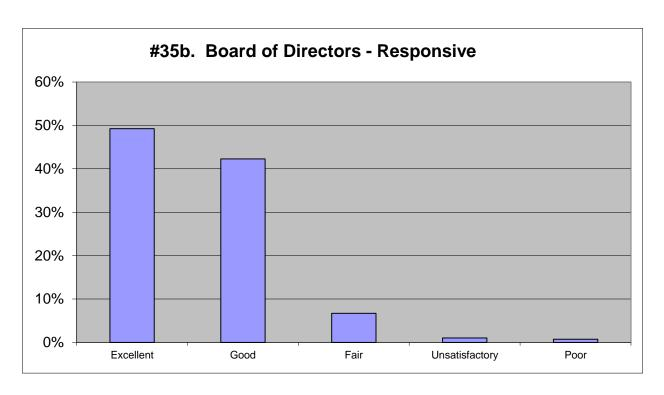
Excellent	53%	444
Good	36%	307
Fair	8%	69
Unsatisfactory	2%	14
Poor	1%	<u>9</u>
	100%	843

2015		2012		2009	
58%	318	51%	207	54%	189
31%	171	32%	132	28%	102
8%	39	9%	35	12%	44
2%	9	3%	13	4%	16
<u>1%</u>	<u>8</u>	<u>5%</u>	<u>21</u>	<u>2%</u>	<u>8</u>
100%	545	100%	408	100%	359



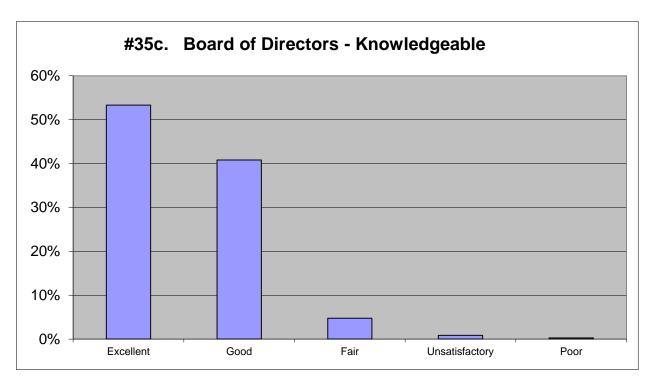
2018			
Excellent	51%	394	
Good	41%	320	
Fair	7%	53	
Unsatisfactory	0%	3	
Poor	1%	<u>4</u>	
	100%	774	

2015		2012		2009	
58%	307	63%	230	61%	185
36%	191	28%	101	32%	99
5%	29	5%	17	5%	16
1%	5	2%	6	1%	4
<u>1%</u>	<u>6</u>	<u>2%</u>	<u>8</u>	<u>1%</u>	<u>4</u>
101%	538	100%	362	100%	308



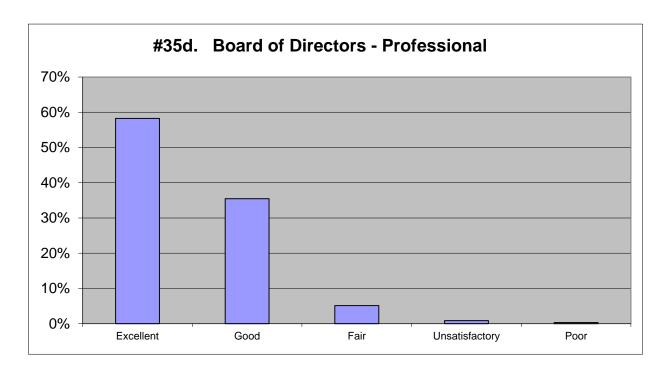
2018		
Excellent	49%	331
Good	42%	284
Fair	7%	45
Unsatisfactory	1%	7
Poor	1%	<u>5</u>
	100%	672

2015		2012		2009	
56%	266	60%	208	56%	159
34%	164	28%	95	34%	97
7%	31	7%	25	7%	20
1%	6	1%	3	2%	6
<u>2%</u>	8	<u>4%</u>	<u>13</u>	<u>1%</u>	<u>4</u>
100%	475	100%	344	100%	286

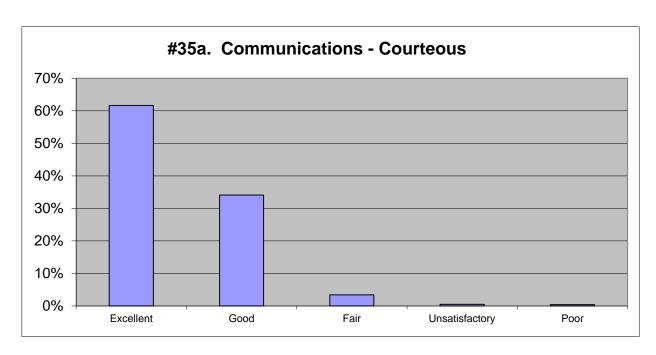


Excellent	53%	371
Good	41%	284
Fair	5%	33
Unsatisfactory	1%	6
Poor	0%	<u>2</u>
	100%	696

2015		2012		2009	
60%	304	61%	213	57%	166
33%	166	28%	98	35%	103
5%	23	7%	24	6%	17
1%	4	1%	3	1%	3
<u>1%</u>	<u>6</u>	<u>3%</u>	<u>11</u>	<u>1%</u>	<u>4</u>
100%	503	100%	349	100%	293

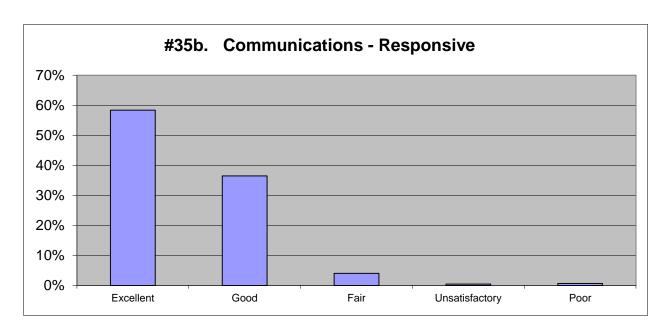


2018			2015		2012		2009	
Excellent	58%	409	65%	337	64%	239	60%	179
Good	35%	249	30%	154	27%	99	32%	94
Fair	5%	36	3%	7	5%	18	5%	16
Unsatisfactory	1%	6	1%	7	1%	2	2%	5
Poor	0%	<u>2</u>	<u>1%</u>	<u>5</u>	<u>3%</u>	<u>10</u>	<u>1%</u>	<u>3</u>
	100%	702	100%	510	100%	368	100%	297

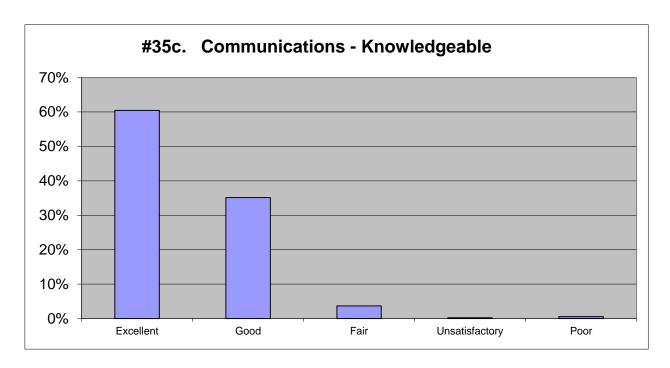


2018			
Excellent	62%	633	
Good	34%	350	
Fair	3%	35	
Unsatisfactory	0%	5	
Poor	0%	<u>4</u>	
	100%	1027	

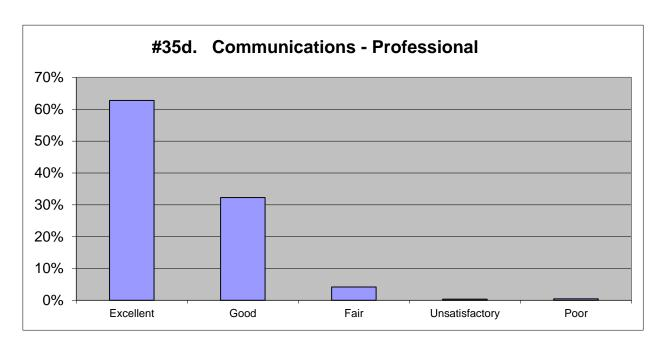
2009		2012		2009	
63%	420	69%	316	60%	238
33%	224	25%	117	33%	130
4%	26	3%	14	5%	20
0%	1	1%	6	0%	1
<u>0%</u>	<u>2</u>	<u>2%</u>	<u>11</u>	<u>2%</u>	<u>6</u>
100%	673	100%	464	100%	395



2018			2015		2012		2009	
Excellent	58%	522	63%	378	66%	289	59%	218
Good	36%	326	33%	198	25%	110	35%	132
Fair	4%	36	4%	23	5%	20	4%	15
Unsatisfactory	0%	4	0%	0	1%	3	1%	5
Poor	1%	<u>6</u>	<u>0%</u>	<u>2</u>	<u>3%</u>	<u>11</u>	<u>1%</u>	<u>4</u>
	100%	894	100%	601	100%	433	100%	374

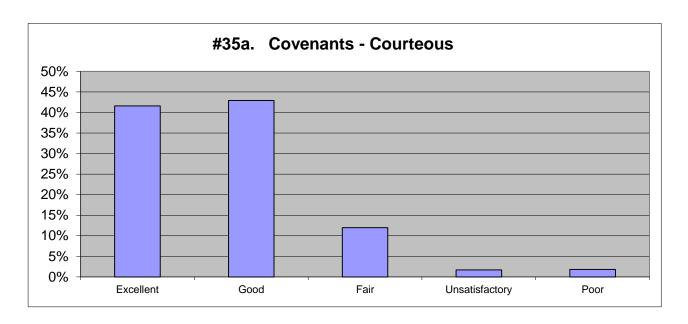


2018			2015		2012		2009	
Excellent	60%	544	65%	386	65%	286	58%	208
Good	35%	316	30%	185	27%	118	36%	129
Fair	4%	33	4%	22	4%	16	4%	13
Unsatisfactory	0%	2	0%	1	1%	3	1%	4
Poor	1%	<u>5</u>	<u>1%</u>	<u>3</u>	<u>3%</u>	<u>11</u>	<u>1%</u>	<u>5</u>
	100%	900	100%	597	100%	434	100%	359

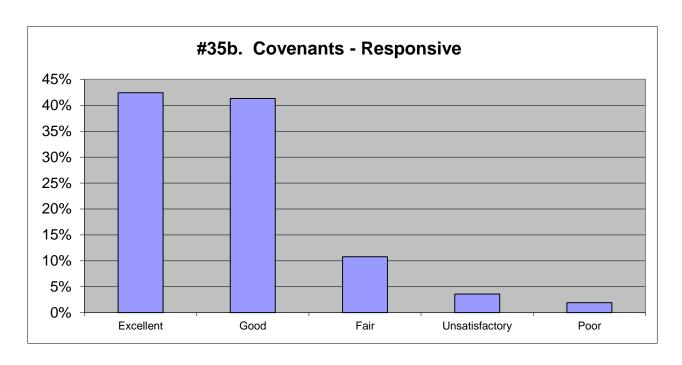


2018		
Excellent	63%	558
Good	32%	287
Fair	4%	37
Unsatisfactory	0%	3
Poor	0%	<u>4</u>
	100%	889

2015		2012		2009	
67%	397	69%	311	61%	225
30%	177	26%	117	33%	122
3%	20	2%	11	4%	15
0%	0	1%	3	1%	3
0%	<u>1</u>	<u>2%</u>	<u>11</u>	<u>1%</u>	<u>4</u>
100%	595	100%	453	100%	369

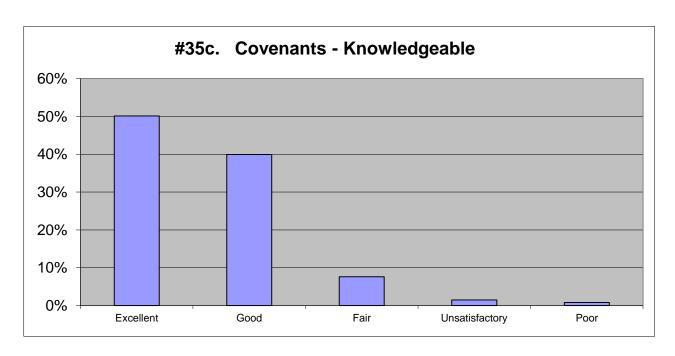


2018			2009		2012		2009	
Excellent	42%	344	50%	278	51%	186	48%	153
Good	43%	355	36%	202	33%	118	35%	108
Fair	12%	99	11%	65	10%	36	11%	33
Unsatisfactory	2%	14	2%	9	2%	9	3%	8
Poor	2%	<u>15</u>	<u>1%</u>	<u>6</u>	<u>4%</u>	<u>13</u>	<u>3%</u>	<u>8</u>
	100%	827	100%	560	100%	362	100%	310

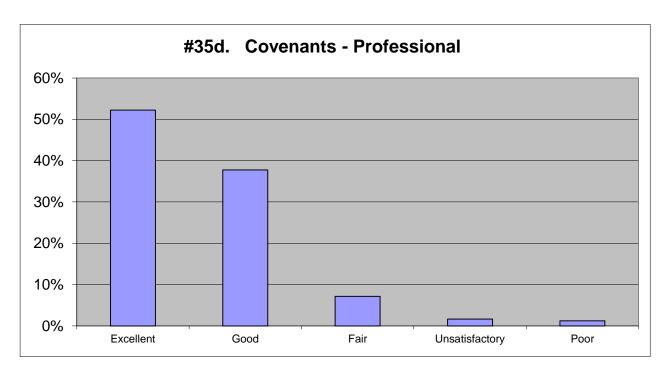


2018			2015		2012		2009
Excellent	42%	307	47%	236	48%	162	45%
Good	41%	299	36%	179	35%	115	38%
Fair	11%	78	14%	71	9%	29	9%
Unsatisfactory	4%	26	2%	8	4%	13	5%
Poor	2%	<u>14</u>	<u>1%</u>	<u>7</u>	<u>4%</u>	<u>14</u>	<u>3%</u>
	100%	724	100%	501	100%	333	100%

<u>9</u> 

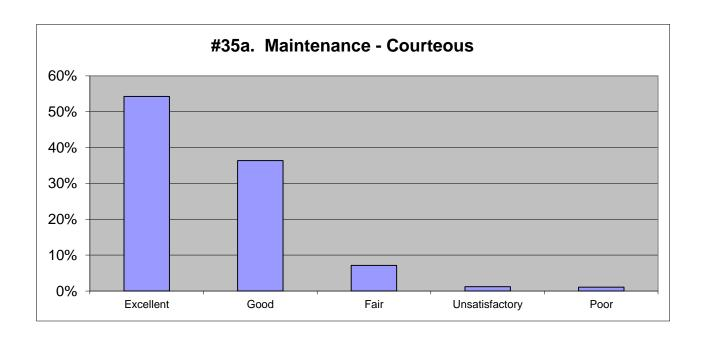


2018			2015		2012		2009	
Excellent	50%	369	56%	284	54%	178	51%	140
Good	40%	294	33%	167	33%	108	40%	110
Fair	8%	56	9%	44	8%	26	6%	18
Unsatisfactory	1%	11	1%	5	2%	8	2%	6
Poor	1%	<u>6</u>	<u>1%</u>	<u>3</u>	<u>3%</u>	<u>10</u>	<u>1%</u>	<u>3</u>
	100%	736	100%	503	100%	330	100%	277



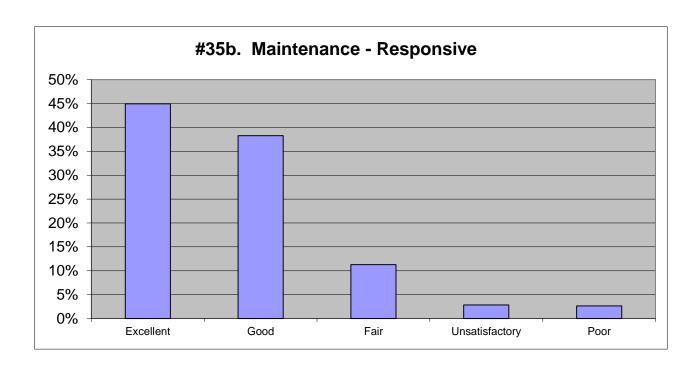
2018			
Excellent	52%	379	
Good	38%	274	
Fair	7%	52	
Unsatisfactory	2%	12	
Poor	1%	<u>9</u>	
	100%	726	

2015		2012		2009	
56%	288	55%	186	51%	146
33%	167	33%	114	39%	109
9%	46	7%	24	5%	14
1%	5	2%	8	3%	9
<u>1%</u>	<u>4</u>	<u>3%</u>	<u>10</u>	<u>2%</u>	<u>5</u>
100%	510	100%	342	100%	283



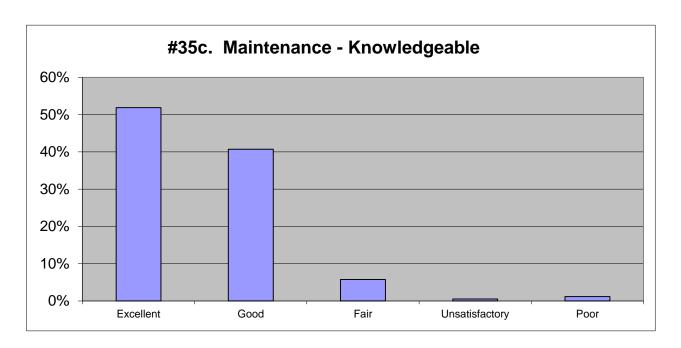
2018		
Excellent	54%	594
Good	36%	398
Fair	7%	78
Unsatisfactory	1%	13
Poor	1%	<u>12</u>
	100%	1095

2015		2012		2009	
60%	433	64%	350	65%	304
33%	241	25%	137	30%	145
6%	43	5%	27	4%	17
1%	7	2%	9	0%	1
<u>0%</u>	<u>3</u>	<u>4%</u>	<u>22</u>	<u>1%</u>	<u>3</u>
100%	727	100%	545	100%	470

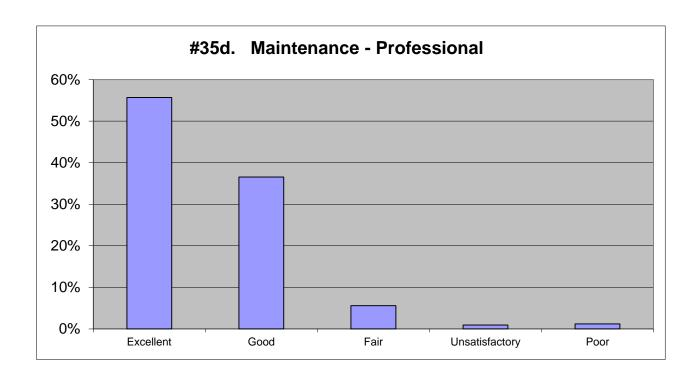


2018		
Excellent	45%	458
Good	38%	390
Fair	11%	115
Unsatisfactory	3%	29
Poor	3%	<u>27</u>
	100%	1019

2015		2012		2009	
54%	368	59%	290	59%	260
34%	231	28%	141	31%	137
8%	57	5%	27	8%	36
3%	18	3%	13	1%	4
<u>1%</u>	<u>4</u>	<u>5%</u>	<u>24</u>	<u>1%</u>	<u>5</u>
100%	678	100%	495	100%	442

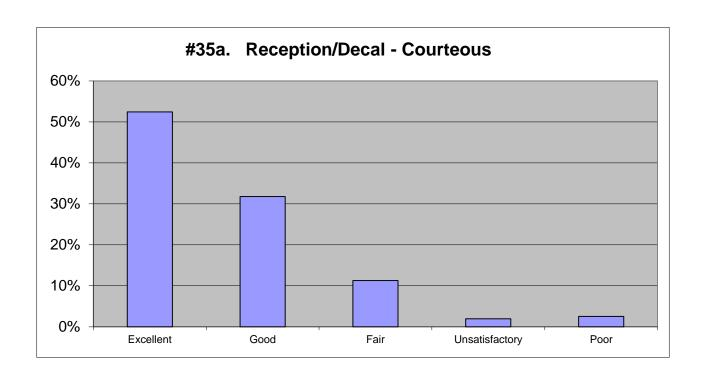


2018			2015		2012		2009	
Excellent	52%	496	60%	376	64%	299	60%	243
Good	41%	389	33%	209	25%	118	35%	144
Fair	6%	55	5%	31	5%	23	4%	18
Unsatisfactory	1%	5	1%	9	2%	9	0%	2
Poor	1%	<u>11</u>	<u>1%</u>	<u>5</u>	<u>4%</u>	<u>21</u>	<u>1%</u>	3
	100%	956	100%	630	100%	470	100%	410



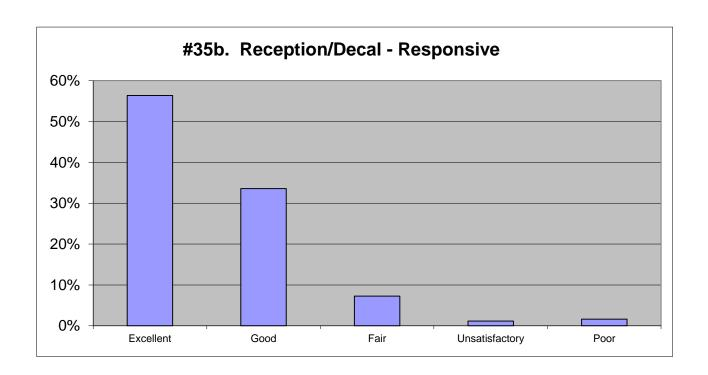
2018		
Excellent	56%	547
Good	37%	359
Fair	6%	55
Unsatisfactory	1%	9
Poor	1%	<u>12</u>
	100%	982

2015		2012		2009	
63%	419	63%	313	62%	266
30%	201	27%	134	31%	134
6%	41	4%	21	5%	23
1%	10	2%	10	1%	5
<u>0%</u>	<u>2</u>	<u>4%</u>	<u>21</u>	<u>1%</u>	<u>3</u>
100%	673	100%	499	100%	431



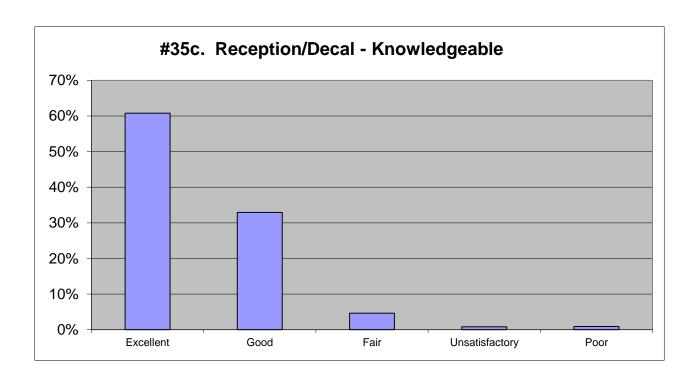
2018		
Excellent	52%	726
Good	32%	440
Fair	11%	156
Unsatisfactory	2%	27
Poor	3%	<u>35</u>
	100%	1384

2015		2012		2009	
59%	554	49%	397	59%	405
28%	268	27%	220	26%	179
9%	90	12%	100	10%	71
2%	21	5%	44	2%	16
<u>2%</u>	<u>22</u>	<u>7%</u>	<u>57</u>	<u>3%</u>	<u>24</u>
100%	955	100%	818	100%	695



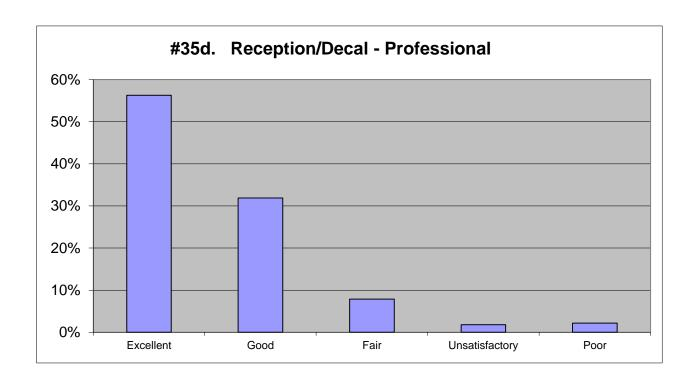
2018		
Excellent	56%	728
Good	34%	434
Fair	7%	94
Unsatisfactory	1%	15
Poor	2%	<u>21</u>
	100%	1292

2015		2012		2009	
62%	550	52%	390	59%	377
28%	249	28%	214	29%	190
8%	71	11%	84	7%	48
1%	11	4%	27	2%	14
<u>1%</u>	<u>8</u>	<u>5%</u>	<u>39</u>	3%	<u>17</u>
100%	889	100%	754	100%	646



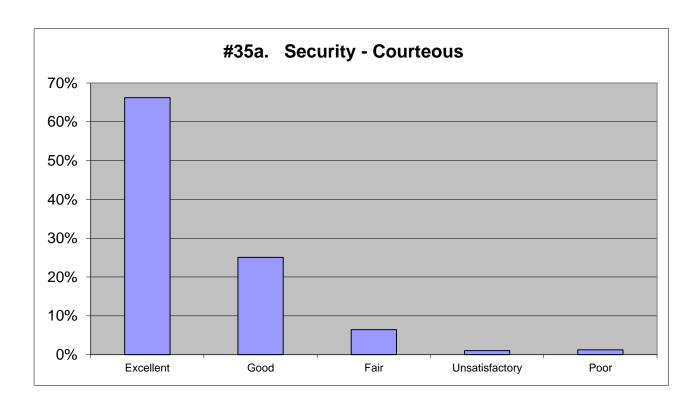
2018		
Excellent	61%	763
Good	33%	413
Fair	5%	58
Unsatisfactory	1%	10
Poor	1%	<u>11</u>
	100%	1255

2015		2012		2009	
66%	566	58%	438	60%	380
28%	242	26%	189	30%	187
5%	42	9%	63	6%	37
0%	4	3%	19	2%	10
<u>1%</u>	<u>6</u>	<u>4%</u>	<u>32</u>	<u>2%</u>	<u>12</u>
100%	860	100%	741	100%	626



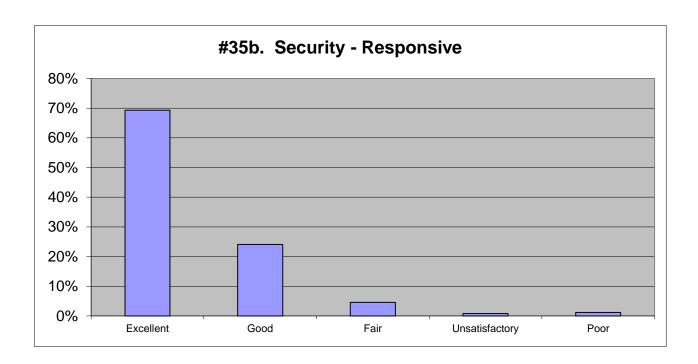
2018		
Excellent	56%	720
Good	32%	408
Fair	8%	101
Unsatisfactory	2%	23
Poor	2%	<u>28</u>
	100%	1280

2015		2012		2009	
61%	545	51%	386	57%	363
27%	237	26%	200	28%	182
8%	73	12%	91	10%	66
2%	15	4%	33	2%	15
2%	<u>18</u>	<u>7%</u>	<u>51</u>	<u>3%</u>	20
100%	888	100%	761	100%	646



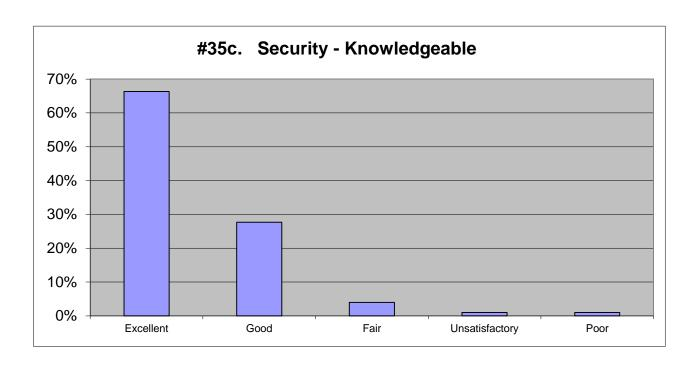
2018			
Excellent	66%	957	
Good	25%	362	
Fair	6%	93	
Unsatisfactory	1%	15	
Poor	1%	<u>18</u>	
	100%	1445	

2015		2012		2009	
73%	729	70%	627	70%	523
20%	203	19%	169	21%	155
5%	59	4%	36	4%	31
1%	7	2%	16	2%	14
<u>1%</u>	<u>6</u>	<u>5%</u>	<u>40</u>	<u>3%</u>	<u>22</u>
100%	1004	100%	888	100%	745



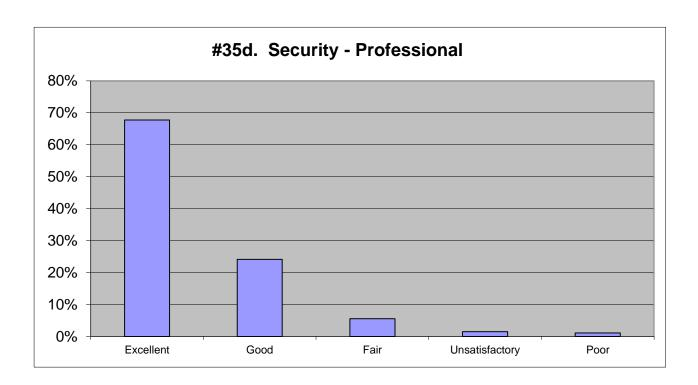
2018		
Excellent	69%	935
Good	24%	325
Fair	5%	62
Unsatisfactory	1%	11
Poor	1%	<u>16</u>
	100%	1349

2015		2012		2009	
78%	731	74%	600	75%	510
18%	172	17%	143	19%	134
3%	29	3%	25	3%	20
1%	7	1%	12	1%	8
<u>0%</u>	<u>3</u>	<u>5%</u>	<u>40</u>	<u>2%</u>	<u>17</u>
100%	942	100%	820	100%	689



2018		
Excellent	66%	853
Good	28%	356
Fair	4%	51
Unsatisfactory	1%	13
Poor	1%	<u>13</u>
	100%	1286

2015		2012		2009	
73%	655	70%	551	69%	459
23%	204	21%	170	22%	145
3%	28	3%	22	5%	32
1%	5	1%	11	2%	13
<u>0%</u>	<u>4</u>	<u>5%</u>	<u>37</u>	<u>2%</u>	<u>13</u>
100%	896	100%	791	100%	662



2018			
Excellent	68%	913	
Good	24%	325	
Fair	6%	75	
Unsatisfactory	1%	20	
Poor	1%	<u>15</u>	
	100%	1348	

2015		2012		2009	
74%	698	71%	586	70%	490
20%	185	18%	154	21%	145
4%	42	4%	34	5%	36
1%	8	2%	19	2%	17
<u>1%</u>	<u>5</u>	<u>5%</u>	<u>40</u>	<u>2%</u>	<u>14</u>
100%	938	100%	833	100%	702